Agenția Națională Asistență Socială



Update as of 12.12.2022

UNHCR The UN Refugee Agency REACH Informing more effective humanitarian action

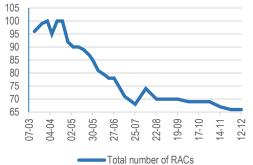
Background & Methodology

• Key informant interviews were conducted with purposefully accepted RAC focal points who reported on the situation in 59 centres (out of 66 active on December 12th)

• Data collection took place on November 28th & December 12th through phone interviews

• Findings should be considered indicative

Weekly RAC numbers



Reported RAC capacity

3684 available places in 59 RACs



% of assessed RACs with the following vulnerable groups present

Persons with disabilities 41% Persons with serious medical conditions 10% Pregnant and lactating women 5%

Top three RAC needs as of 12.12.22

20%

Round-specific findings

Requests

clothing

In the last 4 weeks, 2 RACs closed

and 1 opened. The total number

of residents decreased by 257.

for items

across all categories, the sharpest

drop registering in cleaning,

Number of people returning to

RACs from the host community is still low, standing at 2%.

hygiene

and

decreased

items.

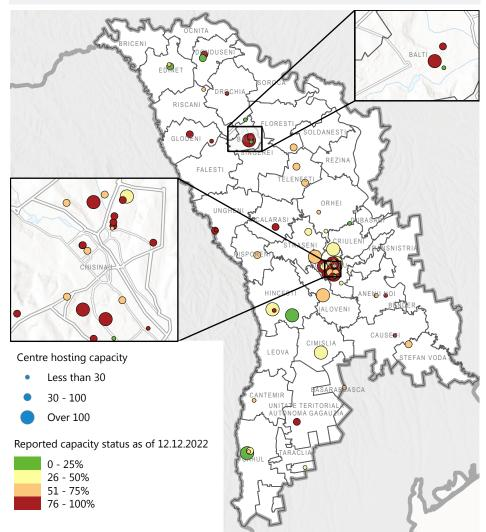
Hygiene items	20%	
Cleaning items	17%	
Clothing items	10%	

Key information

Proportion of residents gender	by
Female	63 %
Male	37%
Proportion of residents age	by
Infants 0-2 years old	4%
Children 2-18 years old	38%
Older persons (65+)	9%
People 19-65 years old	49%
Proportion of residents nationality	by
Ukrainians	80%

Other

Locations of RACs

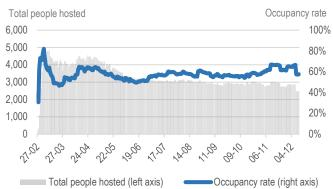


Source: ANAS, Registry of Refugee Accommodation Centres, 12.12.2022

% of RACs by hosting capacity (out of 59 RACs)

65%	20%	15%
20-50	51-100	More than
people	people	100 people

People hosted in RACs since receiving approval to open



Source: ANAS, Registry of Refugee Accommodation Centres, 12.12.2022

REACH Informing more effective humanitarian action

Most Requested Items from RACs

Below is an overview of items most frequently requested by RACs during structured phone interviews with KIs. It should be noted that in view of the high rotation of refugees going in and out of RACs, the requested items are based on ongoing requirements for normal RAC functioning. These requests do not necessarily mean RACs do not currently have the requested items. Rather, these requests may be based on forward-looking considerations about maintaining steady supplies. Hot meals have been distributed by the government, UN agencies, NGOs and local organisations, and no major shortages of essential food items have been reported.

	% of assessed RACs requesting items in:				Percentage		
	17 Oct	31 Oct	14 Nov	28 Nov	12 Dec	point change since previous	
Types of items	round	round	round	round	round	rou	
• Hygiene items (personal care)	31%	15%	35%	19%	20%	1	+1%
Cleaning items	34%	17%	37%	21%	17%		-4%
Appliances (e.g., (((microwaves, fridges, washing machines)	19%	14%	16%	13%	10%	Ļ	-3%
Sleeping items	13%	8%	15%	5%	5%	-	0%
S Infant products	9%	8%	13%	0%		1	+3%
First aid supplies	15%	6%	18%	2%	5%	1	+3%
Clothing	30%	9%	27%	6%	10%	1	+4%
Items for older persons and people with disabilities	4%	0%	0%	2%	2%	-	0%





Agenția Națională Asistență Socială

🛱 Building Information

% of assessed RACs by type of building

Student dormitories	24%	
Education buildings	22%	
Specialised institutions*	17%	
Public buildings	10%	
Religious buildings	8%	
Charity/NGO buildings	7%	
Hotels/touristic complexes	3%	
Private buldings	3%	
Cultural institutions	2%	
Sanatoriums	2%	
Summer camps	2%	

*Specialised institutions include facilities normally used to provide services for people with disabilities or mental health issues

24% of assessed RACs reportedly need to return to their previous usage, in the following timeframe:





413 Number of people involved in RAC activities at the assessed RACs (employed staff, volunteers, etc.)
7 Per centre on average

$\cancel{R} \rightarrow$ Origins and intentions

Most frequent places of origin of people arriving at the RACs as reported by KIs $^{\rm 1}$

Ukraine	9
Other RACs in Moldova	5
A host family*	
Private accommodation*	

e 91% a 50% * 5% * 5%

* An estimated total of 53 people (2%)

Most frequent destination of people leaving the RACs as reported by KIs $^{\mbox{\scriptsize 1}}$

Ukraine Third country Private accommodation in Moldova Host family in Moldova



¹ Multiple responses permitted. The sum might exceed 100%.





Average stay in the RACs

Less than one week	0%	
1-2 weeks	2%	1
3-4 weeks	4%	
1-2 months	5%	
2 months+	0%	
3 months+	89%	

District-Level Information

District	#RACs	Capacity	# People hosted	Spaces available	Capacity level
Anenii Noi	3	90	76	14	84%
Balti*	2	116	86	30	74%
Basarabeasca	1	30	20	10	67%
Cahul*	2	64	35	29	55%
Calarasi	1	70	63	7	90%
Causeni	1	20	17	3	85%
Chisinau*	22	1701	1233	468	72%
Cimislia	1	120	37	83	31%
Comrat	2	130	93	37	72%
Criuleni	1	220	92	128	42%
Donduseni*	1	50	0	50	0%
Drochia	1	20	20	0	100%
Edinet	2	62	25	37	40%
Floresti	2	68	28	40	41%
Glodeni	2	122	97	25	80%
Hincesti*	2	70	47	23	67%
laloveni	1	160	122	38	76%
Nisporeni	1	100	67	33	67%
Orhei	3	60	25	35	42%
Riscani	1	30	17	13	57%
Stefan Voda	1	81	50	31	62%
Straseni	2	160	79	81	49%
Taraclia	1	20	12	8	60%
Telenesti	2	90	47	43	52%
Ungheni*	1	30	27	3	90%

Source: ANAS, Registry of Refugee Accommodation Centres, 12.12.2022

* This table includes only data based on Centres that have been interviewed in this round, therefore 1 RAC in each of these districts (and 2 in Chisinau) is not included

