# **Refugee Access to Livelihoods** and Housing, Land, and Property

May 2019 UGANDA

#### CONTEXT

Uganda is currently hosting the largest number of refugees in the region with over 1.2 million refugees and asylum seekers, primarily from South Sudan, the Democratic Republic of Congo (DRC), and Burundi.<sup>1</sup> Recently arrived refugees have joined Rwandese, Somali, and other refugees that have lived in Uganda for decades. Due to the large number of refugees, the range of countries of origin, and the varying lengths of displacement, there are key information gaps on how access to or lack of housing, land, and property (HLP) for refugees impact their potential for sustainable livelihoods. In partnership with Norwegian Refugee Council (NRC). REACH conducted an assessment from 3 December 2018 to 15 March 2019 to collect baseline data on refugees' access to livelihoods and HLP. The assessment aims to provide a better understanding of the conditions of refugee access to livelihoods and HLP, the linkages, and other factors influencing sustainable livelihoods and potential movement within Uganda.

#### METHODOLOGY

A mixed methods approach was used, driven by a **POPULATION PROFILE OF** household-level structured survey, semi-structured key informant interviews (KIIs) and focus group discussions (FGDs). The quantitative household-level survey produced results representative for the refugee population in 30 refugee settlements (considered as 25 due to five combined settlements in Adjumani) across 11 districts, as well as select divisions of Kampala (Makindye, Kampala Central, and Kawempe) with a 95% confidence level and 10% margin of error at the settlement level for all questions asked to the entire sample size. A total of 3,165 households were interviewed for this assessment. All questions referring to a subset are footnoted.

KIIs and FGDs were used to triangulate the data and provide context to guantitative findings. Klls targeted settlement leadership, including Office of the Prime Minister (OPM) commandants and UNHCR staff, refugee welfare committee leaders, district local government officials, and key partners working in relevant sectors. Semi-structured FGDs were stratified by gender and conducted with refugee and host community groups in each location.

Findings in this factsheet are representative of refugee households living in Olua I & II refugee settlement. A total of 114 refugee households were interviewed in Olua I & II.

# **REFUGEES IN UGANDA**





#### Female-headed households (HHs): 67%

Average household size:

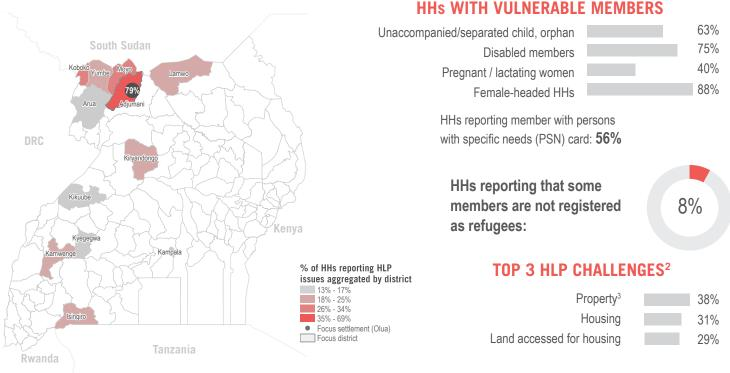
#### **Displacement demographic**

Top countries of origin:1

- South Sudan (65%) 1
- DRC (27%) 2
- Burundi (3%) 3
- Somalia (2%) 4

#### **BRIEF OVERVIEW OF OLUA I & II IN ADJUMANI DISTRICT**

Originally closed in 2006 after many South Sudanese refugees returned home, Olua I/II were reopened in 2012 to host another influx of South Sudanese refugees fleeing inter-communal violence.



<sup>1</sup> Figures based on United Nations High Commissioner for Refugees (UNHCR) and Office of the Prime Minister (OPM)population figures updated as of April 2019. <sup>2</sup>This question was only asked to the 79% of respondents facing HLP challenges. The level of confidence may thus be lower than 95%. <sup>3</sup> Respondents could answer more than one option for this question.

NRC

NORWEGIAN

REFUGEE COUNCIL

Informing more effective humanitarian action REACH

# HOUSING

### UGANDA DISTRICT: ADJUMANI

#### SETTLEMENT: OLUA I & II

## HHs perceiving themselves at risk of eviction:

## **TENURE ARRANGEMENTS**

#### % of HHs by shelter tenure:



- 84% Owned by the head of the household
- 8% Owned jointly between household members
- 6% Owned by the spouse
- 1% Owned by other family members (rent free) 1% Rented
- 0% of HHs have documentation proving ownership or legal occupancy of shelter.

#### % of HHs by methods of shelter acquisition:

Construct	99%
Acquire	1%

## Of the 99% of HHs that reported constructing their shelter, most commonly reported ways of acquiring materials:<sup>3</sup>

Nature	86%
Purchased	67%
Friend	10%

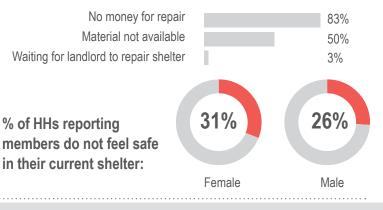
## SHELTER CHALLENGES

**86%** of HHs reported shelter damage. Of those, the most commonly reported parts of the shelter damaged are:<sup>3</sup>

100%

Damage to roof	94%
Damage to windows and/or doors	16%
Damage to wall material	6%

**37%** of HHs reported not being able to conduct repairs. Of those, the most commonly reported reasons include:<sup>3</sup>



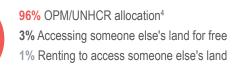
LAND

## ACCESS TO LAND

#### % of HH reporting:<sup>3</sup>

Accessing land where shelter is located	98%
Accessing land in a separate plot	9%
No access to any land	2%

#### Method of accessing land around shelter plot:

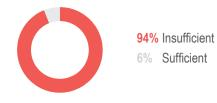


**9%** of HHs reported accessing land outside their shelter. Of those, the most commonly reported methods of accessing that land are:<sup>3</sup>

OPM/UNHCR allocation	80%
Renting to access someone else's land	10%
Accessing someone else's land for free	10%

## **USE OF LAND FOR CULTIVATION**

86% of HHs reported using their shelter plot for cultivation. Of those, the following reported on sufficiency of the land to provide food for the HH in the most recent harvest.



## FORMAL AGREEMENTS

Of the 5% that access land around shelter plot through renting, free access, or ownership, 0% of HHs that have a formal agreement to access the land

> Informing more effective humanitarian action

Of the 20% of land accessed outside of shelter plot through renting, free access, or ownership, 0% are accessed through formal agreement

REA

<sup>4</sup> The Government of Uganda allocates land for residential and agricultural purposes, to refugees, irrespective of ethnicity and origin. This is done via OPM with the support of UNHCR.

NRC

NORWEGIAN

REFUGEE COUNCIL

# **HLP Challenges**

#### 79% of HHs reported facing HLP challenges. Of those:

## Most commonly reported areas of HLP issues (% of HLP issues):<sup>3</sup>

Property Housing Land accessed for housing 38% 31% 29%

Most commonly reported types of HLP issues (% of HLP issues):<sup>3</sup>

Plot given was unusable Theft Destruction

	47%
	28%
	23%

## **HLP ISSUE RESOLUTION**

51% of the 116 HLP issues reported were attempted to be resolved by the household

Out of the HLP issues that HHs attempted to resolve, the following mechanisms were used:<sup>3</sup>



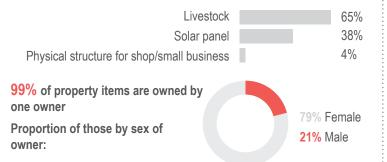
33% of the HLP issues reported were resolved

## PROPERTY

**18%** of HHs reported having no property at all. Out of the **82%** who do:

HHs with income-generating 31%

#### Most commonly reported type of property:



6% of HHs that own property/assets reported having documentation proving ownership or legal access

% of HHs owning number of income-generating property items:



69% Zero income-generating items28% One income-generating item3% Two income-generating items

## ACCESS TO INFORMATION

Most commonly reported sources and types of information HHs  $access:\ensuremath{^3}$ 

Source	Refugee Welfare Committee Family and friends NGO	80% 47% 37%
Type of information	Food distribution Registration Availability of services	94% 84% 68%

97% of HHs reported trusting the information they receive

Most commonly reported information needs of HHs by area:  $\!\!^3$ 

Availability of services	61%
Food distribution	54%
Registration	32%

NORWEGIAN REFUGEE COUNCIL **REACH** Informing more effective humanitarian action

opean Union I Protection and nanitarian Aid

NRC

# LIVELIHOODS

### UGANDA **DISTRICT: ADJUMANI** SETTLEMENT: OLUA I & II

### HHs reporting perceived livelihoods challenges:

### LIVELIHOODS SOURCES

Out of the 100% of HHs who reported having a source of income, the most commonly reported sources are:<sup>3</sup>

Cash assistance	68%
Remittances	23%
Selling assistance	18%

Most commonly reported livelihood groups HH members participate in:<sup>3</sup>

Village Savings and Loan Associations	42%
Farmers' group	38%
Livestock association	 5%

#### Most commonly reported livelihoods challenges:<sup>3</sup>

Lack of credit to start/continue a business Lack of work opportunities Lack of skills/qualifications

62%
54%
35%

11%

## **SKILLS AND ASPIRATIONS**

75% of HHs have men of working age and 97% of HHs have women of working age. Of those:

100%

Most commonly reported livelihoods skills gained in country of origin:3

Ť		Ť	
Farming	64%	Farming	65%
Livestock	44%	Domestic work in the home	62%
Domestic work in the home	28%	Street trade	26%

#### Most commonly reported livelihoods aspirations:<sup>3</sup>



## **MOVEMENTS WITHIN UGANDA**

### PAST MOVEMENTS

% of HHs that had at least one member move in the year prior to data collection:

Of those:

Types of destinations:



Most commonly reported reasons for moving:<sup>3</sup>

Presence of education services	46%
Joining other family members	39%
Presence of health services	8%

## **MOVEMENT INTENTIONS**

% of HHs that have at least one member planning to move in the 6 months following data collection:

Of those:

Types of destinations:



urban area another refugee settlement

rural area another site in same refugee settlement

1%

Most commonly reported reasons for planned movement:<sup>3</sup>

100% Presence of education services





NORWEGIAN REFUGEE COUNCIL

NRC

REAC

Informing more effective humanitarian action