



UNHCR Uganda Refugee Response Monitoring Settlement Fact Shoot: Warner 11

Settlement Fact Sheet: Kyangwali | March 2018

Western Region Hoima District



Kyangwali

Total refugee population: 51,797* registered refugees 15,084** pending registration

With **625,568** nationals and **68,703** in Kyangwali account for 10% of the

Settlement first established: 1960s

Registered refugee population*1 Female Age Male

3,953 0-4 **3,993**

4,402 5-11 **4,578 2,664** 12-17 **2,714**

7,195 18-59 **6,294**

483 | 60+ | 437

Data collected through²:









sector lead

Kyangwali refugee settlement was established in the 1960s to accommodate Rwandan refugees. After many Rwandans repatriated voluntarily in 1994, the settlement has hosted mostly Congolese refugees. Since the start of a new refugee influx from the Democratic Republic of Congo (DRC) in mid December 2017, Kyangwali's population has nearly doubled from 36,713 in December 2017 to 68,703 in March 2018, putting a heavy strain on existing services. Many new humanitarian partners have arrived in the settlement to respond to the emergency.

Gaps & Challenges



Refugees reported a lack of nutritional diversity in food distribution and inconsistent ration sizes of maize, flour, and beans. However, full food rations are provided on a monthly basis either in-kind or cash. With residents unable to gather sufficient wood for cooking, food preparation is an issue. New arrivals are provided with high energy biscuits at the landing sites and hot meals in the reception centre.



Cholera and diarrheal illnesses have spread across the settlement leading to mortalities. This has been exacerbated by insufficient household latrines, the sharing of communal block latrines, inadequate water and soap supplies, and limited water, sanitation, and hygiene (WASH) awareness programs.



There is insufficient medical personnel and infrastructure. Refugees reported that some ill patients end up sleeping on clinic floors due to lack of sufficient beds, including children, pregnant women, and elderly refugees with no separate quarters. Limited diagnostic equipment, translation issues, and a lack of medication have also contributed to poor health services for the population.



Income generating activities are limited and allocated plots are too small to cultivate for livelihoods purposes. Refugees who have lived in the settlement for years were using certain areas, such as Maratatu and Mombasa, for farming; this land has recently been allocated to new arrivals, heightening tensions among refugees and between refugees and host community members.



Inclement weather has destroyed emergency shelters, forcing some refugees to sleep outside without any protection. Many refugees are still waiting to receive shelter kits and some persons with special needs (PSNs) need assistance constructing their homes. Previously, some households were relocated without plastic sheets, but as of February 2018, those who did not receive now have plastic sheets for shelters, as well as all new arrivals.



Access to water is limited. There are few water points, which are congested, leading to long waiting times. Some refugees reported sleeping at the tap stands or waking up early to travel long distances in order to claim a spot in line.



Schools have been unable to accommodate new arrivals and many Francophone students with education certificates in French face difficulties enroling. There is a strong desire for residents of all ages to learn English in order to better assimilate.

Strengths & Opportunities



Strong coordination structures across implementing partners, the United Nations High Commissioner for Refugees, Uganda's Office of the Prime Minister, and the local government, contributes to a response that is robust and adaptable. This strength was demonstrated in the effective cross-sectoral mass mobilization response to the cholera outbreak.



• A positive relationship with the host community and established refugee welfare council (RWC) structures ensures a safe and harmonious environment.

- * Refugee statistics source: Refugee Information Management System (RIMS) Office of the Prime Minister
- ** Source of refugee pending registration figure: Office of the Prime Minister
- 1. Demographic data used is valid as of 31 December 2017, which is before the major influx of refugees from the DRC.
- standards to measure gaps were determined by global humanitarian standards. Ugandan national standards, or sector experts for each settlement. Data was from collected from 22 February to 9

Partner organizations













UNHCR Uganda Refugee Response Monitoring

Settlement Fact Sheet: Kyangwali | March 2018

Protection

5.000 new arrivals reported in the past three months are yet to receive biometric registration and identification



15,084 new arrivals reported in the past three months have received biometric registration and identification

521 live births reported

in the past three months received birth notification cards, but not official birth certificates

AAH, ARC, CARE, HIJRA, **7** partners: LWF, RLP, SCI



birth certificates issued

Sexual and gender-based violence (SGBV)

Percentage of SGBV survivors from reported cases receiving multi-sectorial support in:



no services provided Livelihoods



Health services

Psychosocial services

9.000 reproductive-age women provided with dignity kits or sanitary materials, but insufficient data prevented the gap from being measured

Persons with specific needs (PSNs)³



555

disabled PSNs have received services for their specific needs, but insufficient data prevented the gap from being measured



678

elderly PSNs have received services for their specific needs, but insufficient data prevented the gap from being measured

Child protection

5,417 adolescents not reached through targeted trainings or programming



5,339 adolescents reached through targeted trainings or programming



5 partners:

6 child friendly spaces additional child friendly spaces

needed

AAH, AIRD. LWF, NRC,

Water, sanitation and hygiene

20.8 average I/p/d

additional litres

(I/p/d) of water

needed

provided

per person per day

 0^4

of water needs met through water trucking



motorized boreholes operational

additional motorized borehole needed



6,100 household latrines completed 7.641 additional household latrines

needed



72 active hygiene promoters additional hygiene promoters needed

Education

29 schools attended by refugees

additional school needed



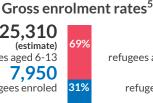
10,560 refugees are attending school in or around the settlement, with gross enrolment rates:

10,950 (estimate) refugees aged 3-5 2,229 refugees enroled



Pre-primary

25,310 (estimate) refugees aged 6-13 7,950 refugees enroled



Primary

7,760 (estimate) refugees aged 14-17 321 refugees enroled

2 partners:



Secondary

SCI, WIU

104 permanent classrooms constructed

additional classrooms needed



226

teachers are working in schools refugees attend, but more are needed to reach teacher-student ratio standards:

90 additional teachers needed for number of students enroled

36 teachers



61 27% additional teachers needed for number of students enroled 162

teachers

8 additional teachers needed for number of students enroled 28

teachers

- $3. \ Only \ registered \ PSNs \ are \ considered \ in \ calculations, which does \ not \ account for new \ arrivals \ who \ may \ not \ be \ registered \ PSNs \ yet.$
- 4. Refugees who have lived in Kyangwali for years have adequate water provisioning sources, but new arrivals have less access and receive less than the stated amount of litres/per person/per day. 5. Demographic figures are not yet available for new arrivals since December 2017. At the suggestion of UNHCR and OPM, estimate figures for total eligible refugees for school enrolment were obtained by doubling the pre-influx demographic numbers, as the population has almost doubled in size.











UNHCR | Uganda Refugee Response Monitoring

Settlement Fact Sheet: Kyangwali | March 2018

Food assistance



27,156⁶ eligible beneficiaries received in-kind food assistance in the last distribution



1 agency conducting unconditional cash for food distributions



19,568⁷ eligible beneficiaries received cash assistance for food in the last distribution

2 partners: SP, WFP

Livelihoods and environment

19,109 households have not received technology support for

production



2,750 households have received technology support for production

6,561 cases of livelihoods support through:

2,887 Livelihoods/

vocational

trainings

2,529 1.145 Village savings

and loan

associations

4 partners:

Income generating

activities

Savings and cooperative societies

0

AAH, ARC, FRC, KRRC



3 out of 4 organizations conducting livelihoods trainings monitor participation of PSNs



130 PSNs are enroled in livelihoods/ vocational trainings

Health and nutrition

5



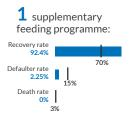
primary . healthcare facilities, but two need to be upgraded

additional facility needed

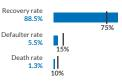
2 out of 2 nutrition programmes meet UNHCR/WFP acceptable standards,

with average rates of:

Standard



1 outpatient therapeutic programme:



women delivered without skilled healthcare staff

in the past three

months



3 partners: AAH, MSF, MTI, WFP

517 women delivered with skilled healthcare staff in the past three months

Shelter, site, and non-food items (NFIs)

AAH, AIRD, 4 partner: LWF.NRC

5,000 new arrivals did not receive household NFI kits in the past three months



23,000 new arrivals were provided with . household NFI kits in the past three months

No additional reception centre needed



reception centre constructed, which increased its capacity from 600 to 3,000 to respond to the recent refugee influx



368 sq kilometres Total surface area of the settlement



331.2 sq kilometres Total surface area for residential and agricultural use



1.949 additional emergency shelter materials needed



12,122 emergency shelter materials distributed

445 additional PSN shelters needed



555 PSN shelters have been constructed

6. Figures refer to the second cycle of the general food distribution 7. Figures refer to the second cycle of the cash based transfer distribution







