





Moldova: Refugee Accommodation Centres (RACs) Monthly Needs Monitoring

Update as of 14.08.2023

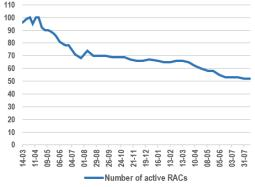
Background & Methodology

- The national authorities established a total of 136 Refugee Accommodation Centres (RACs) across the country, of which 52 remained active by 14 August 2023.
- Key informant interviews were conducted with purposefully selected RAC focal points who reported on the situation in the Centres.
- This factsheet presents the results of the data collection rounds that took place on 31 July and 14 August 2023 through phone interviews. Both rounds covered 50 out of 52 active Centres.

Round-specific findings

- On 17 July 2023, 53 RACs were active. One Centre closed since then.
- The top three most requested categories of items include personal hygiene items (requested by 30% of RACs), cleaning products (28% of Centres), and baby items
- The number of current occupants who moved into the Centres from the host community is still low, standing below 1% of all occupants.

Weekly number of active RACs



% of active RACs by hosting capacity

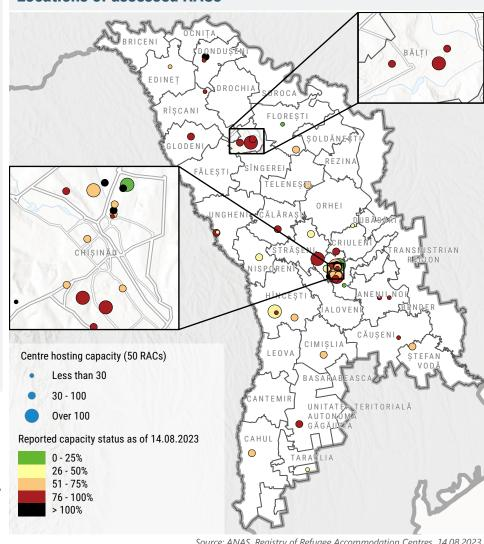
15%	71%	14%
Less than 30 people		More than 100 people

Reported RAC capacity

3307 available places in 50 RACs

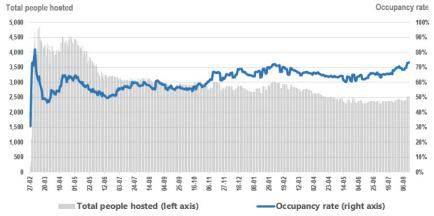


Locations of assessed RACs



Source: ANAS, Registry of Refugee Accommodation Centres, 14.08.2023.

Total number of people hosted in RACs and occupancy rate



Source: ANAS, Registry of Refugee Accommodation Centres, 14.08.2023.

Key information

Proportion of residents by gender

Female	61%
Male	39%

Proportion of residents by age

Infants (0-2 years old)	3%
Children (2-18 years old)	36%
Adults (19-65 years old)	49%
Older persons (65+)	12%

Proportion of residents by nationality

Ukrainians	85%
Other	15%

Proportion of residents by vulnerability group

Persons with disabilities
Persons with serious
medical conditions
Pregnant and lactating
women

4.8% 0.8% 0.1%

Most requested items by RACs

Below is an overview of items most frequently requested by RACs during structured phone interviews with KIs. It should be noted that in view of the high rotation of refugees going in and out of RACs, the requested items are based on ongoing requirements for normal RAC functioning. These requests do not necessarily mean RACs do not currently have the requested items. Rather, these requests may be based on forward-looking considerations about maintaining steady supplies. Hot meals have been distributed by the government, UN agencies, NGOs and local organisations, and no major shortages of essential food items have been reported.

	% (of assessed	RACs reque	esting items	in:	Percentage point
	19 Jun	03 Jul	17 Jul	31 Jul	14 Aug	change since
Types of items	round	round	round	round	round	previous round
Hygiene items (personal care)	29%	35%	27%	37%	30%	-7%
Cleaning items	31%	35%	33%	39%	28%	-11%
(((Appliances	12%	6%	4%	10%	2%	-8%
Sleeping items	6%	6%	0%	4%	2%	-2%
Infant products	16%	4%	4%	4%	8%	+4%
First aid supplies	14%	13%		4%	4%	0%
Clothing items	4%	4%	0%	6%	2%	-4%
Items for older persons and people with disabilities	6%		0%	0%	2%	+2%







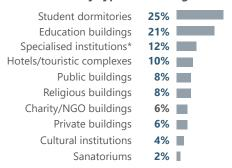
District-level information

District	No. of RACs	Capacity	No. of people hosted	Available places	Capacity level	No. of children	No. of people with disabilities
Anenii Noi	3	90	76	14	84%	29	0
Bălți	3	316	289	27	91%	104	14
Cahul	1	40	30	10	75%	10	0
Călărași	1	50	50	0	100%	14	0
Căușeni	1	20	16	4	80%	10	0
Chișinău	19	1491	1050	441	70%	367	51
Cimișlia	1	40	23	17	58%	10	0
Comrat	2	130	94	36	72%	56	2
Criuleni	1	100	88	12	88%	43	4
Dondușeni	1	80	101	-21	126%	42	3
Drochia	1	20	18	2	90%	8	1
Edineț	1	22	16	6	73%	7	1
Florești	2	68	31	37	46%	13	3
Glodeni	1	80	79	1	99%	53	0
Hîncești	3	220	115	105	52%	37	11
Nisporeni	1	100	36	64	36%	12	0
Orhei	1	20	7	13	35%	1	0
Rîșcani	1	20	17	3	85%	2	1
Ștefan Vodă	1	100	70	30	70%	41	2
Strășeni	2	160	131	29	82%	61	18
Telenești	1	40	24	16	60%	8	0
Ungheni	2	100	74	26	74%	33	6

Source: ANAS, Registry of Refugee Accommodation Centres, 14.08.2023.

Building information

% of active RACs by type of building



^{*}Specialised institutions include facilities normally used to provide services for people with disabilities or mental health issues.

4% of assessed RACs reportedly need to return to their previous use or close in the following timeframe:




Number of people involved in RAC activities in 294 the assessed RACs (employed staff, volunteers)

Per centre on average

Origins and movement intentions of hosted refugees

% of assessed Centres reporting on the most frequent places of origin of people arriving in the RACs1



^{*} An estimated total of 21 people (less than 1% of refugees hosted in RACs).

% of assessed Centres reporting on the most frequent destination of people leaving the RACs1



¹ Multiple responses permitted. The sum might exceed 100%.

Average stay in the RACs

Less than 1 week 09	6
co less than 2 weeks 29	6
co less than 4 weeks 09	6
less than 2 months 29	6 I
less than 3 months 29	6 I
More than 3 months 949	6 I



^{*} This table includes only data based on Centres that have been assessed in this round. Therefore, 2 RACs in Ialoveni are not included.