Rapid Response Mechanism: Central African Republic

11 O1 - 31 October 2015 Monthly factsheet











The Rapid Response Mechanism (RRM) is a tool to monitor humanitarian action, conduct multisector assessments and intervene in NFI and WASH when there is no capacity on site. The RRM is made possible through the generous support of the CERF, CHF, Denmark, European Commission's Humanitarian Aid and Civil Protection (ECHO), Global Thematic, IFRC, OFDA, Portugal , SDC and SIDA. All RRM products are available on the <u>Humanitarian Response</u> portal.

Activities : January - October 2015

Ongoing activities are not taken into account. The WASH package is adapted to the priority needs identified at each answer.

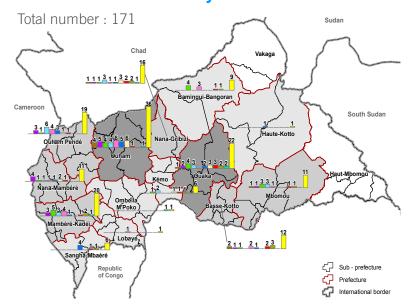
Exploratory missions (MEX)	85
Multisectoral assessments MSA)	83
NFI Distributions	43 *
WASH Interventions	29
Hygiene sessions	127
Built emergency latrines	265
Rehabilitation of water sources	39

^{*}One NFI distribution in Bedoua in September was not included in the previous factsheet

Beneficiaries: January-October 2015

NFI (beneficiaries)	148 133
NFI (households)	28 711
WASH (beneficiaires)	59 191

Alerts received or sent by the RRM in 2015



Alerts received or sent monthly in 2015:

January

February

March

May

June

July

August

Number of alertes:

January - October 2015

No alertes

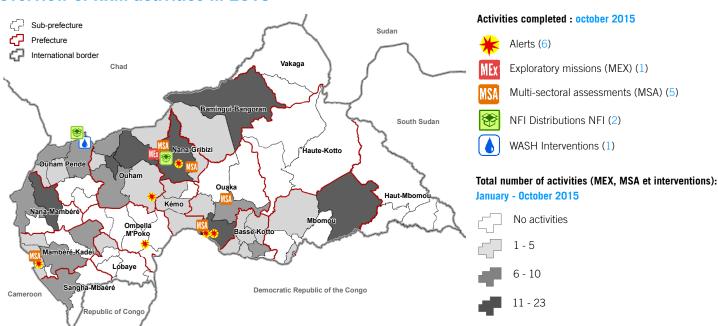
No alertes
1 - 10
11 - 20
21 - 35

September

Total period

October

Overview of RRM activities in 2015



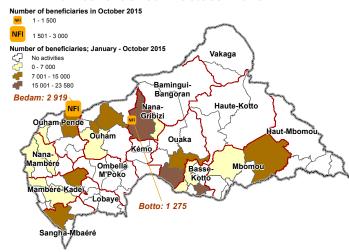
Rapid Response Mechanism: Central African Republic

11 01 - 31 October 2015 Monthly factsheet

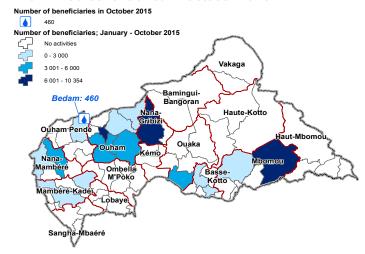


Number of beneficiaries

NFI: 4 194 beneficiaries in October 2015



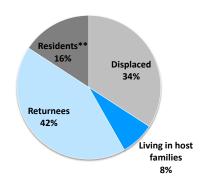
WASH: 460 beneficiaries in October 2015



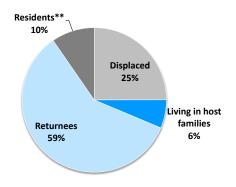
RRM in action

Status of beneficiaries : January - October 2015









NB: The term 'residents' refers to individuals that have not been displaced as the result of a humanita-

rian-related event and are not hosting anyone in their home.

NB: The term 'host family' refers to families who are hosting displaced, returnee or refugee persons in their home.

**Due to the absence of recent population data in the majority of communities in CAR, these figures are estimations.

Results of the post-distribution monitoring : January - October 2015

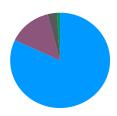
The 21 PDMs made between January and October 2015 have provided the following answers to the question about the overall beneficiary satisfaction with NFIs received:

82% Completely satisfied

14% Moderately satisfied

3% Dissatisfied

1% Not satisfied at all



Click to see more photos

