Background

The Water Price Monitoring assessment aims to establish a data collection, monitoring and reporting system on water market prices in order to allow humanitarian and development actors to better analyse humanitarian needs in areas particularly affected by drought.

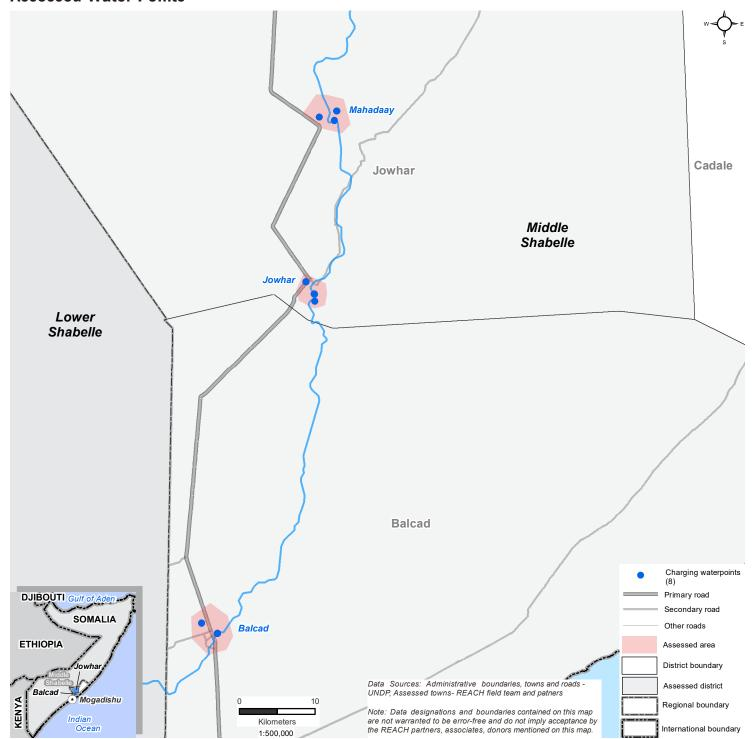
April data collection in Middle Shabelle was conducted through a quantitative survey conducted on 3 May, focusing only on those water points in the region that are charging for water. The assessment has followed the official district boundaries of the region.

All prices are shown in US Cents for 90L of water. This is the daily amount used by a household of six members, consuming the minimum Sphere standard of 15L water per person per day. Price changes are subject to exchange rate.

Key Findings

- This factsheet presents information collected from six water points in Jowhar District and two water points in Balcad District in Middle Shabelle Region.
- There was reportedly no change in prices of water from March to April in all assessed water points in Middle Shabelle.
- All assessed water points in Middle Shabelle reportedly have their water treated at the distribution point through chlorination.

Assessed Water Points







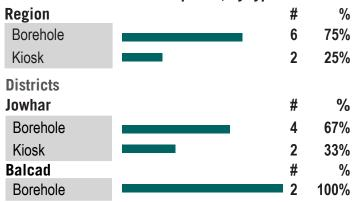


Assessed Water Points

Number of assessed water points:

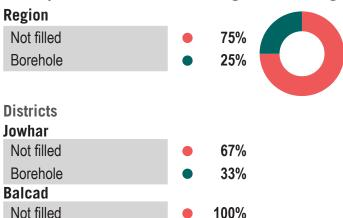
March 8 April

Number of assessed water points, by type:



Water Point Filling

Water points that are refilled through the following:



Most Reported Problems

Water points reportedly having the following problems: (Respondents could select multiple options)

% Region No problem 8 100%

Water Price

Prices are shown in US Cents

1 USD = 23,000 SOS as of April 2018, average exchange rate reported. Price changes were calculated based on the average change across water points.

Average Price:

Region	March	April	% Change
Middle Shabelle	24	24	0%
District			
Jowhar	20	20	0%
Balcad	39	39	0%
Madian Drice			

Median Price:

Region	March	April	% Change
Middle Shabelle	20	20	0%
District			
Jowhar	20	20	0%
Balcad	39	39	0%

Types of Water Treatment

Water treatment types:			
Region			
Chlorinated	•	100%	
Districts			
Jowhar			
Chlorinated	•	100%	
Balcad			
Chlorinated		100%	

Water Price, by Water Point Administrator

Average price:

Region	March	April	% Change
Private	39	39	0%
Company	20	20	0%
District			
Jowhar			
Company	20	20	0%
Balcad			
Private	39	39	0%







Water Price, by Area

Area 1: Balcad



Area 2: Jowhar

