

# **Cross-Border Population Movement Factsheet Renk Port and Road Monitoring**

Renk County, Upper Nile State, South Sudan

## **CONTEXT AND METHODOLOGY**

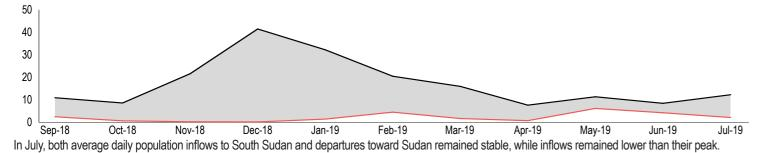
Renk Town is located in Renk County, Upper Nile State, near South Sudan's border with Sudan. Since independence in 2011, Renk has been a major destination and transit point to other parts of Upper Nile State for arrivals from Sudan.

REACH monitors three transit sites in Renk Town, two road points (Sukjima and Zero bus stations) and one port (Renk Port), to record inbound and outbound households (HHs) coming to, from or through the town on a daily basis. Data is collected at HH level on HH demographics and vulnerabilities, transportation routes, key push/pull factors and intentions. Data collected daily is then summarised into a monthly factsheet to provide humanitarian actors with an overview of cross-border movement trends.

While enumerators aim to interview as many HHs as possible, it is often impossible to interview all HHs during high traffic hours. Moreover, this exercise does not capture population movements at informal border sites or movement after data collection hours (9:00 a.m - 5:00 p.m). Additionally, data collection is not conducted directly at the border entry point and some populations reportedly do not continue to Renk Town. As a result, data presented in this factsheet does not capture all population movements and as such findings are not representative but rather indicative only of broader population movement trends for the assessed population.<sup>1</sup> This factsheet is based on primary data collected from 1-31 July 2019.

# **GENERAL MOVEMENT TRENDS**

Average daily number of individuals inbound to (grey) and outbound from (red) South Sudan with the intention to stay in their final destination for more than six months recorded in Renk Town from September 2018 to July 2019:



Vulnerabilities<sup>2</sup>

#### Type of movement

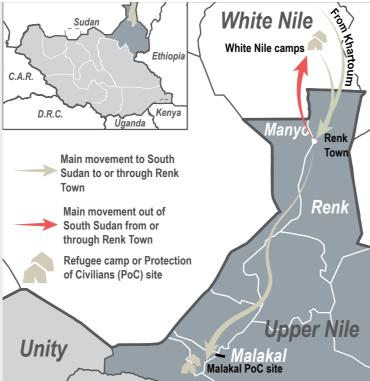
Total monthly number of HHs and individuals recorded in July 2019:

	HHs	Individuals	%
Inbound to South Sudan from Sudan	104	368	31 %
Outbound to Sudan from South Sudan	23	75	23 %
Internal movement within South Sudan <sup>1</sup>	90	264	44 %

# Self-reported refugees

Proportion of inbound (left) and outbound (right) HHs who self-reported having refugee status in another country:





87% of total inbound HHs reported that at least

one member of the HH had a vulnerability, including:

• **19%** Single parent

78% of total outbound HHs reported that at least

6% Single parent

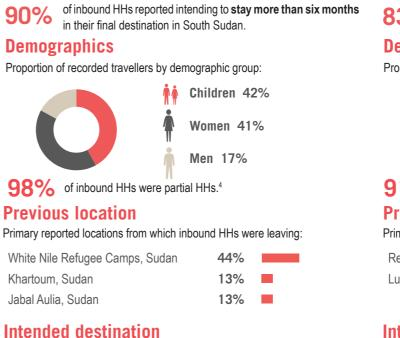
55% Pregnant or breastfeeding (

one member of the HH had a vulnerability, including:

Pregnant or breasfeeding

• **58%** 

# A INBOUND TO SOUTH SUDAN<sup>3</sup>



Primary reported intended destinations for inbound HHs:			
Malakal PoC site	30%		
Malakal County	15%		
Juba County	12%		

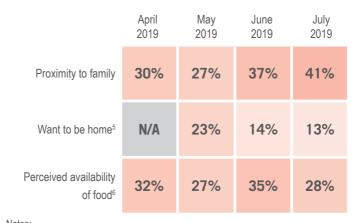
#### Push factors

Primary reported push factors for inbound HHs to leave their last location:

Distance from family members	32%	
Lack of shelter	29%	
Lack of employment	23%	

#### Reasons for coming to South Sudan

Primary reported pull factors for inbound HHs, April to July 2019:



While internal movement within South Sudan was also recorded in Renk over the period (41% of all movements), this factsheet covers crossborder movement only. Percentages refer to proportion of households



# - OUTBOUND FROM SOUTH SUDAN

of outbound HHs reported intending to stay more than six months in 83% their final destination outside of South Sudan.

#### **Demographics**

Proportion of recorded travellers by demographic group:



Children 48% Women 37%

Men 15%

91% of outbound HHs were partial HHs

#### Previous location

Primary reported locations from which outbound HHs were leaving:

lenk Town	96%	
uakpiny/Nasir County	4%	1

## Intended destination

Primary reported intended destinations for outbound HHs:

White Nile Refugee Camps, Sudan	83%	
Rabak, Sudan	9%	•
Khartoum, Sudan	4%	1

### Pull factors

Primary reported pull factors for outbound HHs to go to another country:

Presence of food distributions	48%
Proximity to family	39%
Perceived availability of health services	13%

Perceived availability of health services

<b>Reasons f</b>	or leaving	South	Sudan
------------------	------------	-------	-------

Primary reported push factors for outbound HHs, April to July 2019:

	April 2019	May 2019	June 2019	July 2019
Lack of food	78%	56%	54%	48%
Distance from family	22%	38%	39%	39%
Lack of health services	0%	7%	7%	13%

Respondents could choose more than one answer. Unless otherwise specified, these figures reflect trends for all HHs interviewed, regardless of the length of time that the HHs are planning to stay at destination. Partial HHs are those where not all members of the self-identified family unit were reportedly travelling. Please note, family units in South Sudan often extend beyond the nuclear family. This is a new option that was introduced in the tool in May to reflect people who were coming back in the absence of specific pull factors apart from just wanting to be at home . Perceived availability of food represents an aggregation of three response options: 1) presence of food distributions, 2) availability of local food, and 3) to plant crops or cultivate.