#### CONTEXT

Akobo town is located in the eastern side of Akobo County, Jonglei State, close to land and river border crossings with Ethiopia. Akobo is a key point of trade and transit between South Sudan and Ethiopia.

Since the beginning of the crisis this route has been used by South Sudanese citizens heading to or coming back from Ethiopian refugee camps. Since May 2015, REACH and ACTED staff in two locations - Tirgol Port and Market Port - record arrivals and departures of South Sudanese on a daily basis. In order to provide an indication of wider trends, data is collected on the volume of movement and the motivation and intentions of those traveling.

Unless specifed, the following findings are based on primary data collected between the  $4^{th}$  and  $30^{th}$  of November 2016.

For more information visit:

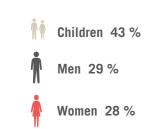
www.reachresourcecentre.info

# **DEPARTURES**

### Demographic<sup>1</sup>

**72%** of the total outbound boat passengers expressed the intention to permanently leave South Sudan





#### **Desired destination locations**

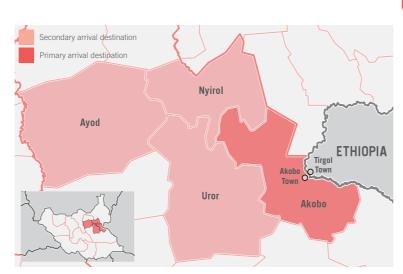
Reported destinations in Ethiopia by people leaving South Sudan permanently:

Refugee camps	57 %
Tirgol Town	20 %
Mattar Town	18 %
Gambella Town	4 %
Other	1 %

## **Reasons for leaving**

Reasons for leaving by people permanently leaving South Sudan for Ethiopia:

Lack of food	32 %
Education unavailable	21 %
Lack of NFIs	12 %
Ongoing conflict	10 %
Personal insecurity	9 %
Lack of humanitarian aid	7 %
Lack of shelter	5 % <b>I</b>
Other	4 %



# **Changes in reasons for leaving**

Most prevalent reasons for leaving

		Mar to May 2016	June to Aug 2016	Sep to Nov 2016
Education unavailable	43 %	53 %	47 %	31 %
Lack of food	22 %	14 %	18 %	25 %
Ongoing conflict	0 %	5 %	2 %	17 %
Personal insecurity	29 %	15 %	12 %	7 %

## **Movement into camps**

Of the 57% intending to go to camps, people reported the following destinations:

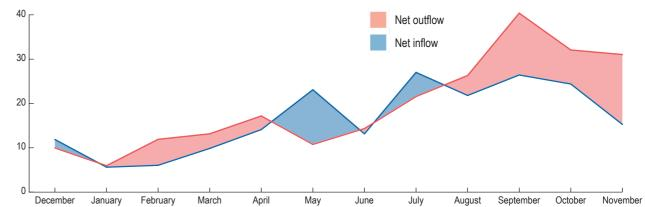
Kule Camp	39 %	
Jewi Camp	28 %	
Fugnido Camp	21 %	
Gambella Camp	10 %	
Leitchuor Camp	2 %	L

#### Note:

1. Men, women and children figures presented are percentiles of those permanently leaving/returning 2. In location of displacement

#### **GENERAL MOVEMENT TRENDS**

Average daily movement trends of people permanently leaving (red) and people permanently returning (blue); December 2015 to November 2016



## **ARRIVALS**

## **Demographic**

75% of the total inbound boat passengers expressed the intention to permanently return to South Sudan



#### **Desired return locations**

Reported destinations by permanent returnees from Ethiopia to South Sudan:

Akobo County	73 %
Nyirol County	14 %
Uror County	9 %
Ayod County	4 %

# **Reasons for returning**

Reasons for returning by permanent returnees from Ethiopia to South Sudan:

Lack of food <sup>2</sup>	31 %
Personal insecurity <sup>2</sup>	24 %
Lack of ration card <sup>2</sup>	14 %
Signing of peace agreement	9 %
Education unavailable <sup>2</sup>	5 % <b>I</b>
Lack of NFIs <sup>2</sup>	5 % I
Other	12 %

# Changes in reasons for returning

Most prevalent reasons for returning

	Dec 2015 to Feb 2016	Mar to May 2016	June to Aug 2016	Sep to Nov 2016
Signing of peace agreement	65 %	52 %	38 %	14 %
Personal insecurity <sup>2</sup>	10 %	17 %	21 %	29 %
Lack of food <sup>2</sup>	10 %	6 %	16 %	26 %
Returning to home/family	0 %	1 %	6 %	10 %

# **Methodological notes**

Data has been collected regularly at both Tirgol Port and Market Port since May 2015. Data was collected from 9 - 4 on weekdays, thus evening, weekend and holidays movements were unaccounted for. Starting October 27th 2016, port monitors are collecting information from 9 - 7, including on weekends. Due to insecurity and other issues, data is not always collected on a consistent daily basis.

To correct for this lack of consistency, data presented across time within this fact sheet have been normalized by the number of collection days each month. This allows for comparison of data across different months.

Please note that the data presented here is indicative, not representative.



