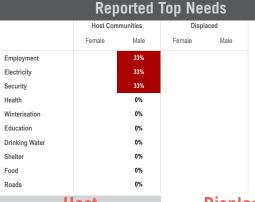
Zrarive





Displaced

Demographic Pressure

Top 3 reasons for moving in Last 6 months

Last 3 years

N/A 1 N/A N/A 2 N/A

N/A 3 N/A

100% significant population increase in the last 3 years

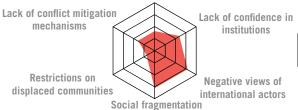
of displaced reported N/A significant population increase in the last 6 months



Social Stability

Potential sources of tensions related to:

Lack of Social interaction



Host

Displaced

Reported issues causing community divisions

Job shortages 1 N/A N/A 2 N/A

N/A 3 N/A



Income & Poverty

Main sources of income

Remittances 1 N/A

Unskilled agricultural labour 2 N/A

Unskilled non-agricultural labour 3 N/A

Most common mode of employment Regular N/A

Average monthly HH income

\$2000 as reported by respondents \$N/A

Reported changes in unemployment in last 3 years/6 months Increased Increased

Most Commonly Reported HH expenditures on basic food staples

71 - 80% N/A

Most Commonly Reported HH expenditures on essential non-food items 21 - 30%

Top coping mechanisms to cover cost of basic needs

Sell productive assets 1 N/A

Sell land/housing 2 N/A

N/A 3 N/A



Shelter

Main types of accommodation reported



Collective centre/shelter Factory/Warehouse Tent/Handmade shelter in settlement Garage/Shop/Worksite Homeless/No shelter Independent house/apartment

One room structure Unfinished building

Kind of occupancy arrangement



Average monthly household rent N/A



Reported evictions





have heard reports of evictions

Electricity

Average hours of electricity reported per day

N/A

Average monthly HH expenditure reported

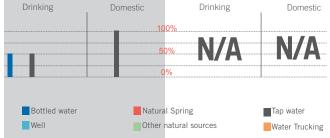
Main source of electricity

Public network

N/A

Water

Top sources for drinking and domestic water



Average monthly expenditure on drinking water per HH

Average monthly expenditure on domestic water per HH

Sample Information: Number of Interviewes: 1 | Number of Male interviewed: 1 | Number of female interviewed: | Age Range: 25 - 25 | Data collected between October 2014 - February 2015 Population groups covered: Lebanese I Average HH size: 7 l Cadastre Population: 55817 l Lebanese living under US\$4: 31659 l Syrian Refugees: 9928





O caregivers

O caregivers

O adolescents

Out of

Out of O adolescents

Out of

Host **Displaced**

Wastewater Management

Main wastewater systems





Types of toilets





Access to showering and washing facilities

100%

of respondents HH have access to showering and washing facilities

Reported flooding or presence of stagnant water within community in the last 12 months

0%

reported flooding in immediate surroundings



Solid Waste Management

Main type of solid waste disposal

Public collection

In the last 3 months

Refuse/garbage

of respondents reported noticeable excess refuse/garbage

Presence of pests

0%

N/A

of respondents reported noticeable presence of flies, rodents, and insects



Health

Most commonly reported child illnesses

N/A 1 N/A

N/A 2 N/A

N/A 3 N/A

Top 3 challenges in accessing health services

Cost of health services 1 N/A

Cost of medicines 2 N/A

Long waits for consultation 3 N/A

Participated in polio campaigns in last 3 months

took their children to be vaccinated in polio campaign

Reasons for not participating in polio campaigns



Fear of vaccines Already vaccinated Mistrust campaign Distance to site No documents Not aware No need for vaccine





Displaced Host

Education

1 caregivers

N/A N/A of caregivers reported children enrolled 2013-14

N/A of caregivers reported children enrolled 2014-15

1 caregivers O adolescents

Out of O adolescents

adolescents are enrolled 2014-15

Non-formal education opportunities

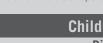
reported there are no non-formal education opportunities

Top reported challenges in accessing education

Cost of school fees 1 N/A

Cost of school supplies 2 N/A

No affordable transportation 3 N/A



Children and Women

Birth registration

respondents reported cases of unregistered births

Vulnerable population groups living within community

	Average reported proportion of	
 N/A	Separated women	N/A
N/A	Widowed women	N/A
N/A	Unaccompanied children minors	N/A
N/A	Orphans	N/A
N/A	Pregnant women	N/A
 N/A	Girls married before 18	N/A

Population groups engaged in income generation

Men (18+) 1 N/A

Women (18+) 2 N/A

N/A 3 N/A

Reasons why women may not be participating in the labor

force Safety concerns outside of home

N/A 2 N/A

N/A 3 N/A

Main activities for out of school boys under 18

Household chores/Child care 1 N/A

N/A 2 N/A

N/A 3 N/A

Main activities for out of school girls under 18

N/A 1 N/A

N/A 2 N/A

N/A 3 N/A

Cases of abuses and services

of respondents heard of cases of abuse, exploitation or sexual violence in last 6 months

of respondents know of services available for women and children at risk or survivors of violence, abuse or exploitation





