

Cross-Border Population Movement Factsheet Renk Port and Road Monitoring

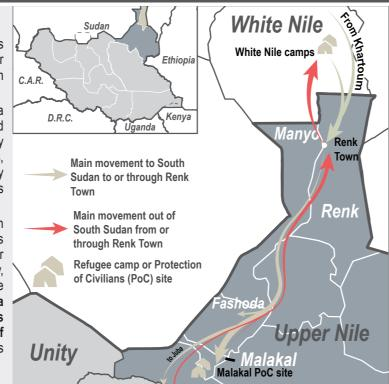
Renk County, Upper Nile State, South Sudan

CONTEXT AND METHODOLOGY

Renk Town is located in Renk County, Upper Nile State, near South Sudan's border with Sudan. Since independence in 2011, Renk has been a major destination and transit point to other parts of Upper Nile State for arrivals from

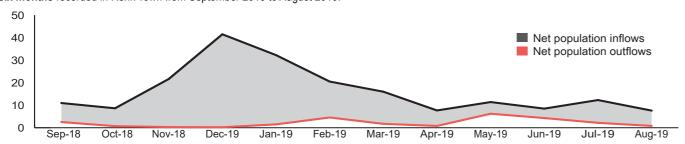
REACH monitors three transit sites in Renk Town, two road points (Sukjima and Zero bus stations) and one port (Renk Port), to record inbound and outbound households (HHs) coming to, from or through the town on a daily basis. Data is collected at HH level on HH demographics and vulnerabilities, transportation routes, key push/pull factors and intentions. Data collected daily is then summarised into a monthly factsheet to provide humanitarian actors with an overview of cross-border movement trends.

While enumerators aim to interview as many HHs as possible, it is often impossible to interview all HHs during high traffic hours. Moreover, this exercise does not capture population movements at informal border sites or movement outside of data collection hours (9:00 a.m - 5:00 p.m). Additionally, data collection is not conducted directly at the border entry point and some populations reportedly do not continue to Renk Town. As a result, data presented in this factsheet does not capture all population movements and as such findings are not representative but rather indicative only of broader population movement trends for the assessed population.¹ This factsheet is based on primary data collected from 1-31 August 2019.



GENERAL MOVEMENT TRENDS

Average daily number of individuals inbound to (grey) and outbound from (red) South Sudan with the intention to stay in their final destination for more than six months recorded in Renk Town from September 2018 to August 2019:



In August, both average daily population inflows to South Sudan and departures toward Sudan decreased, while inflows remained greater than outflows.

Type of movement

Total monthly number of HHs and individuals recorded in August 2019:

	HHs	Individuals	% ²
Inbound to South Sudan from Sudan	66	221	46 %
Outbound to Sudan from South Sudan	12	41	8 %
Internal movement within South Sudan ¹	66	165	46 %

Self-reported refugees

Proportion of inbound (left) and outbound (right) HHs who self-reported having refugee status in another country:





Vulnerabilities³





77% of total outbound HHs reported that at least one member of the HH had a vulnerability, including:



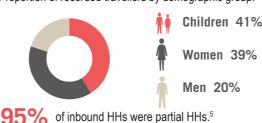


INBOUND TO SOUTH SUDAN⁴

of inbound HHs reported intending to stay more than six months in their final destination in South Sudan.

Demographics

Proportion of recorded travellers by demographic group:



Primary reported locations from which inbound HHs were leaving:

White Nile Refugee Camps, Sudan	61%	
Jabal Aulia, Sudan	11%	
Khartoum, Sudan	5%	1

Intended destination

Previous location

Primary reported intended destinations for inbound HHs:

Malakal PoC site	48%	
Fashoda County	18%	
Juba County	14%	

Push factors

Primary reported push factors for inbound HHs to leave their last location:

Lack of shelter	44%	
Distance from family members	21%	
Lack of health services	11%	

Reasons for coming to South Sudan

Primary reported pull factors for inbound HHs, May to August 2019:

May 2019	June 2019	July 2019	August 2019
27%	37%	41%	36%
27%	35%	28%	26%
23%	14%	13%	12%
	2019 27% 27%	2019201927%37%27%35%	2019 2019 2019 27% 37% 41% 27% 35% 28%

OUTBOUND FROM SOUTH SUDAN

of outbound HHs reported intending to stay more than six months in their final destination outside of South Sudan.

Demographics

Proportion of recorded travellers by demographic group:



of outbound HHs were partial HHs.

Previous location

Primary reported locations from which outbound HHs were leaving:

Renk Town	75%	
Malakal County	17%	
Duk County	8%	

Intended destination

Primary reported intended destinations for outbound HHs:

White Nile Refugee Camps, Sudar	92%	
Rabak, Sudan	8%	

Pull factors

Primary reported pull factors for outbound HHs to go to another country:

* * *	•
Presence of food distributions	67%
Proximity to family	33%

Reasons for leaving South Sudan

Primary reported push factors for outbound HHs, May to August 2019:

	May 2019	June 2019	July 2019	August 2019
Lack of food	56%	54%	48%	83%
Distance from family	38%	39%	39%	17%
Lack of health services	7%	7%	13%	0%

- 1. While internal movement within South Sudan was also recorded in Renk over the period (46% of all movements), this factsheet covers crossborder movement only. Percentages refer to proportion of households. 2. This percentage is based off of households (HHs), not individuals
- Respondents could choose more than one answer.
 Unless otherwise specified, these figures reflect trends for all HHs interviewed, regardless of the length of time that the HHs are planning to stay at destination.
- 5. Partial HHs are those where not all members of the self-identified family unit were reportedly travelling. Please note, family units in South Sudan often extend beyond the nuclear family.

 5. Partial HHs are those where not all members of the self-identified family unit were reportedly travelling. Please note, family units in South Sudan often extend beyond the nuclear family.

 6. Perceived availability of food represents an aggregation of three response options: 1) presence of food distributions, 2) availability of local food, and 3) to plant crops or cultivate.

 7. This is a new option that was introduced in the tool in May to reflect people who were coming back in the absence of specific pull factors apart from just wanting to be at home



