

Education Needs Assessment

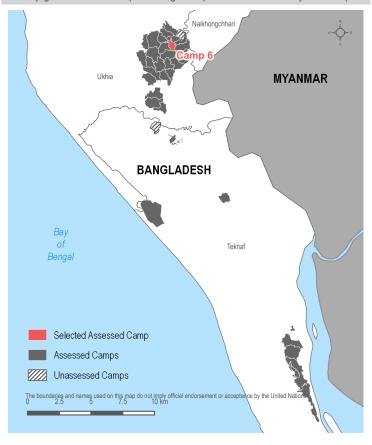
Camp 6 - Cox's Bazar, Bangladesh

Background and Methodology

Since August 2017, more than 700,000 Rohingya refugees have arrived in Bangladesh's Cox's Bazar District from Myanmar. As of February 28, 2019, approximately 460,000 Rohingya children remain heavily reliant on international and national non-governmental organisations (NGOs) as providers of informal education under the coordination of the Cox's Bazar Education Sector. Within the camps, access to learning environments is generally limited to NGO-run learning centres (LCs), mainly providing educational services for children age 6 to 14 (with many also offering early childhood development opportunities to children aged 3 to 5). These have been complemented more recently by the roll-out of other alternative learning modalities (ALMs) such as home-based learning or non-religious learning at madrassas.

At the start of 2019, REACH implemented a Joint Education Needs Assessment on behalf of and in collaboration with the Cox's Bazar Education Sector, with financial support from UNICEF. The assessment consisted of a household survey with primary caregivers in households with at least one member between the ages of 3-24 years, in addition to facility assessments at LCs, and focus groups with parents and staff. The study's survey component was conducted throughout 33 refugee sites from 3 February to 14 March, 2019, covering a total of 4,397 households. Results of this assessment are generalizable to the camp level with 95% confidence level and 10% margin of error. This factsheet presents an analysis of data collected in Camp 6, where 170 households were assessed.

Data on individual attendance at learning spaces is reported overall for all age groups, and by gender only for the 6-14 age group; the number of children and youth in other age groups covered by assessment within each camp was too small to meet a minimum acceptable threshold of statistical significance to display data by gender. More in-depth findings are presented in the study's final report.

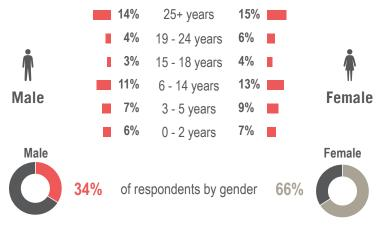


_r∱ Demographics

32 Average age of respondent

5.3 Average household size

Age and gender composition of assessed households



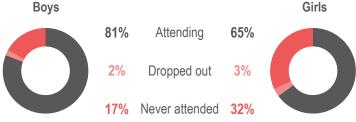
Enrolment and Attendance

Learning Centres (LCs)

% of children reported as attending LCs in the 30 days prior to data collection, by age

3 to 5 years old	56%
6 to 14 years old	72%
15 to 18 years old	2%

% of children aged 6-14 reported as attending, dropped out, and never having attended LCs, by gender



Top 3 reasons for LC non-attendance most commonly reported for out-of-school children aged 6-14, by gender¹



1. Respondents could select multiple answers









Education Needs Assessment

Camp 6

Alternative Learning Modalities (ALMs)

of children aged 6-14 reported as attending any type of ALM at least once in week prior to data collection



Girls

% of children aged 6-14 reported as attending different types of ALMs at least once in the week prior to data collection³

NGO-provided lessons at own home

10%

NGO-provided lessons at someone else's home

0%

NGO-provided lessons at a madrassa

11%

% of children aged 6-14 reported as having attended LCs and ALMs at least once in the week prior to data collection



E00/	I C amb
59%	LC only

2% ALM only

14%

Both LC and ALM

25%

Neither LC nor ALM

70%

Madrassas



of children aged 6-14 attending madrassas for religious learning at least once in the week prior to data collection



Girls

% of children aged 6-14 reported as having attended LCs and madrassas at least once in the week prior to data collection



4%	TLCs	only

12% Madrassa only

69%

Both TLC and madrassa

15%

Neither TLC nor madrassa

Community Participation



of caregivers reporting they have taken part in 58% activities that have helped them to support their child's education while at home2

% of caregivers reporting interest in participating in activities to support their child's education, by activity3

Parent's Committees

71%

Committees to support education

32% |

Perceptions and Preferences

% of caregivers reporting that LCs are safe spaces for children, by gender

Boys				Giris
	26%	Very safe	25%	
	68%	Safe	68%	
	2%	Neutral	1%	
	2%	Unsafe	4%	
	1%	Very unsafe	1%	
	1%	No answer	1%	



of caregivers reporting they would like to see changes in the buildings or classrooms at LCs.

O:..la

Top three most commonly reported priorities for change:3

0	More learning materials	60%
2	More safety measures	50%
8	More classrooms	50%



of caregivers reporting they would like to 80% see changes in the subjects and information taught at TLCs.

Top three most commonly reported priorities for change:3,4

0	Separation by ability	50%	
2	Language of instruction	43%	
3	Certification	39%	



of caregivers reporting they would like to see changes in the teachers/instructors in TLCs.

Top three most commonly reported priorities for change:3

0	More training for teachers	65%
2	More Rohingya teachers	39%
3	More teachers	38%

- 2. For this indicator, the survey question was phrased as follows: "Since you arrived in Bangladesh, have you taken part in any activities (for example training, parent's groups) that have tried to help you support your children's education when they are at home?"
- 3. Respondents could select multiple answers, denominator for this indicator is all surveyed
- 4. For respondents selecting 'More diverse subjects', the top 3 requested subjects in order of priority were Arabic, Bangla, and English.









Education Needs Assessment

Camp 6

% of caregivers reporting perceived changes to the education situation in the camps over the past 12 months



ABOUT REACH INITIATIVE

REACH Initiative facilitates the development of information tools and products that enhance the capacity of aid actors to make evidence-based decisions in emergency, recovery and development contexts. The methodologies used by REACH include primary data collection and in-depth analysis, and all activities are conducted through interagency aid coordination mechanisms. REACH is a joint initiative of IMPACT Initiatives, ACTED and the United Nations Institute for Training and Research - Operational Satellite Applications Programme (UNITAR-UNOSAT).





