Agenția Națională Asistență Socială



Update as of 17.07.2023

Background & Methodology

• The national authorities established a total of 136 Refugee Accommodation Centres (RACs) across the country, of which 53 remained active by 17 July 2023.

 Key informant interviews were conducted with purposefully selected RAC focal points who reported on the situation in the Centres.

• This factsheet presents the results of the data collection rounds that took place on 3 and 17 July 2023 through phone interviews. Both rounds covered 48 out of 53 active Centres.

Round-specific findings

• Since 19 June 2023, 53 RACs continue to be active.

• The top three most requested categories of items include cleaning products (requested by 33% of Centres), personal hygiene items (27% of RACs), and kitchen utensils (6%).

• The number of current occupants who moved into the Centres from the host community is still low, standing at 1% of all occupants.

Weekly number of active RACs

% of active RACs by hosting capacity

29-08 26-09 26-09 224-10 221-11

Number of active RACs

19-12 16-01 3-02 3-03 0-04 38-05 35-06 33-07

15%	70%	15%
Less than	30-100	More than
30 people	people	100 people

Reported RAC capacity

4-03

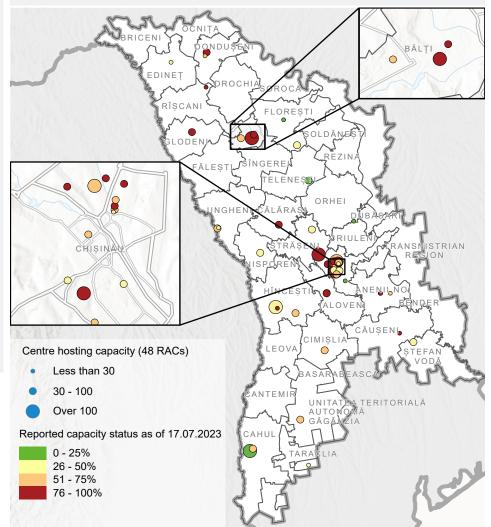
1-04

)9-05)6-06)4-07)1-08

3089 available places in 48 RACs



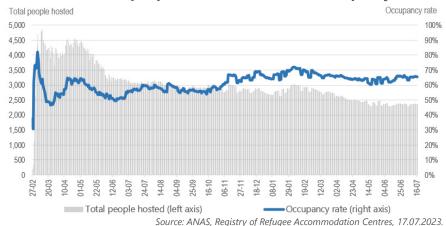
Locations of assessed RACs



UNHCR REACH Informing The UN Refugee Agency REACH Informing more effective humanitarian action

Source: ANAS, Registry of Refugee Accommodation Centres, 17.07.2023.

Total number of people hosted in RACs and occupancy rate



Key information

Proportion of by gender	residents	Proportion of residuation by age	
Female	63%	Infants (0-2 years old)	
Male	37%	Children (2-18 years old	
		Adults (19-65 years old	
		Older persons (65+)	

years old) 3% U 18 years old) 37% O 5 years old) 46%

14%

Proportion of residents by nationality	
Ukrainians	83%
Other	17%

Proportion of residents by vulnerability group

F

by vanierability group	
Persons with disabilities	4.3%
Persons with serious	0.8%
medical conditions	
Pregnant and lactating	0.3%
women	

REACH Informing more effective humanitarian action

Most requested items by RACs

Below is an overview of items most frequently requested by RACs during structured phone interviews with Kls. It should be noted that in view of the high rotation of refugees going in and out of RACs, the requested items are based on ongoing requirements for normal RAC functioning. These requests do not necessarily mean RACs do not currently have the requested items. Rather, these requests may be based on forward-looking considerations about maintaining steady supplies. Hot meals have been distributed by the government, UN agencies, NGOs and local organisations, and no major shortages of essential food items have been reported.

	% of assessed RACs requesting items in:			Percentag	je point		
Types of items	22 May round	05 Jun round	19 Jun round	03 Jul round	17 Jul round	change previous	
	lound	reand	100110	100110	10 dilla	protious	
Hygiene items (personal care)							-8%
	20%	16%	29%	35%	27%	•	
Cleaning items	_		-				-2%
	24%	24%	31%	35%	33%		L
(((0.01
(((جبع Appliances	9%	10%	12%	6%	4%		-2%
Sleeping items	2%	6%	6%	6%	0%		-6%
	270	0 70	070	0 %	0 %		
📅 Infant products							0%
	9%	8%	16%	4%	4%		
First aid supplies							-11%
inst did supplies	2%	10%	14%	13%	2%		
							-4%
Clothing items	4%	6%	4%	4%	0%		-4 70
Items for older						_	
ci persons and people with							-2%
disabilities	0%	6%	6%	2%	0%		





Agenția Națională Asistență Socială

District-level information

District	No. of RACs	Capacity	No. of people hosted	Available places	Capacity level	No. of children	No. of people with disabilities
Anenii Noi	3	90	59	31	66%	23	0
Bălți	3	316	251	65	79%	86	12
Cahul	2	182	56	126	31%	22	2
Călărași	1	50	48	2	96%	12	6
Căușeni	1	20	16	4	80%	10	0
Chișinău*	15	1061	817	244	77%	301	25
Cimișlia	1	40	22	18	55%	10	0
Comrat	2	130	81	49	62%	50	3
Dondușeni	1	80	80	0	100%	29	2
Drochia	1	20	11	9	55%	5	0
Edineț	1	22	9	13	41%	3	1
Florești	2	68	22	46	32%	8	1
Glodeni	1	80	80	0	100%	54	0
Hîncești	3	220	101	119	46 %	27	10
laloveni	2	170	139	31	82%	92	1
Nisporeni	1	100	38	62	38%	13	0
Orhei	1	20	3	17	15%	0	0
Rîșcani	1	20	16	4	80%	2	1
Ștefan Vodă	1	100	50	50	50%	25	3
Strășeni	2	160	108	52	68%	44	17
Telenești	1	40	10	30	25%	2	0
Ungheni	2	100	62	38	62%	25	5

Source: ANAS, Registry of Refugee Accommodation Centres, 17.07.2023.

* This table includes only data based on Centres that have been assessed in this round. Therefore, 4 RACs in Chișinău and 1 in Criuleni are not included.

Origins and movement intentions of hosted refugees ×3

% of assessed Centres reporting on the most frequent places of origin of people arriving in the RACs¹

Ukraine	98%	
Other RACs in Moldova	27%	
A host family in Moldova*	2%	I
Private accommodation in Moldova*	4%	

* An estimated total of 25 people (1% of refugees hosted in RACs).

% of assessed Centres reporting on the most frequent destination of people leaving the RACs¹



¹ Multiple responses permitted. The sum might exceed 100%.

H Building information

% of active RACs by type of building

Н

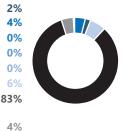
6	26%	Student dormitories
6	21%	Education buildings
6	11%	Specialised institutions*
6	9%	otels/touristic complexes
6	8%	Public buildings
6	8%	Religious buildings
6	6%	Charity/NGO buildings
6	6%	Private buildings
6	4%	Cultural institutions
6	2%	Sanatoriums

Update as of 17.07.2023

*Specialised institutions include facilities normally used to provide services for people with disabilities or mental health issues.

6% of assessed RACs reportedly need to return to their previous use or close in the following timeframe:

In less than one month	
In 1 to less than 3 months	
In 3 to less than 6 months	
In over 6 months	
Not sure when	
Not sure if need to return	
Do not need to return to previous use/close	1
Partially returned	



Number of people involved in RAC activities in 274 the assessed RACs (employed staff, volunteers)

6 Per centre on average

Average stay in the RACs

Less than 1 week	0%
From 1 to less than 2 weeks	0%
From 2 to less than 4 weeks	0%
From 1 to less than 2 months	2%
From 2 to less than 3 months	6%
More than 3 months	92%

REACH Informing more effective humanitarian action



