Round 17: Overview of the Situation in Collective Sites

Collective Site Monitoring, Round 17
July 2025





Collective Site Monitoring Methodology, Round 17

- Collective Site Monitoring is a quarterly research cycle aimed at obtaining the latest data on the situation in collective sites to inform the humanitarian response.
- Data collection method: key informant interviews (KIIs) with collective site managers.
- Round 17: 28 April 23 May 2025.
- 1,461 collective sites surveyed, of which 94% were hosting IDPs at the time of interview.
- 64,824 people were staying in the collective sites surveyed in Round 17.

In partnership with:

















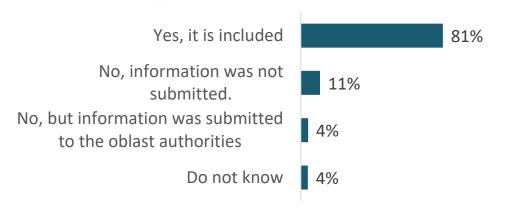




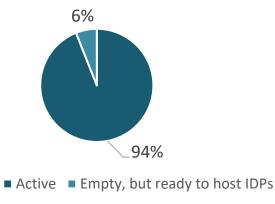


Collective Site Profiles

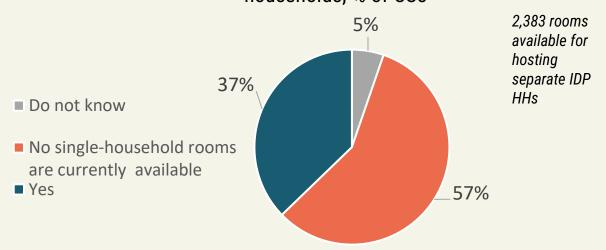
Inclusion of the site in the list of CSs approved by oblast authorities (Resolution №930), % of CSs



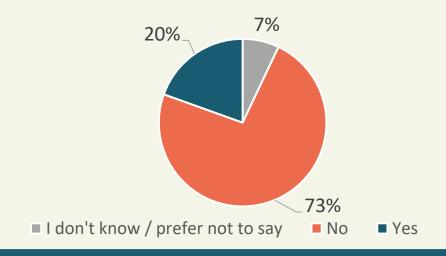




Number of vacant single-household rooms available for separate IDP households, % of CSs



Potential availability of additional single-household rooms (if specific support is provided), % of CSs







Collective Site Management and Compensation for Utilities

93% of the CSs reportedly have managers

of the site managers reportedly consult with

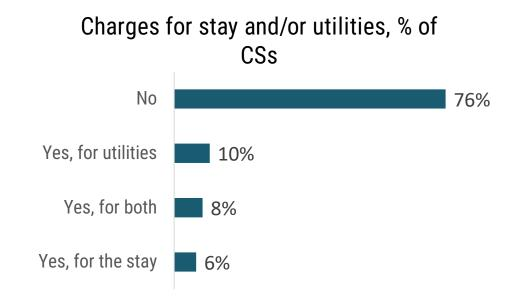
94% the residents when making decisions concerning their collective site

of the site managers reported having signed contracts with IDPs to define terms of hosting

of the site managers reported having rules of stay established in writing on site.

of the CSs managers reportedly need trainings:

17% Site management (non-CCCM specific) training,
First aid and/or psychological support, CCCM
induction (site management) training;



1,646 Average monthly fee per resident for stay and utilities

of CSs reported receiving compensation for utility bills from state budget (Resolution 261)





Collective Site Demographics and Movement Dynamics

Vulnerable groups currently present at the site, % of CSs

78%	People with disabilities
57%	Female-headed households
35%	Chronically ill, including mental health issues
23%	Large household (>3 children)
13%	Unaccompanied people who require caregiver support
3%	Statelessness

8,572

of CSs residents were reportedly arrived in the last three months

73% (6,267 out of 8,572) Were recently evacuated

15%

Of CSs reported cases of refusing to host newly arrived IDPs within the past three months

36%

Of CSs reported cases of residents voluntarily leaving the site within the past three months





Presence of Vulnerable Groups in Collective Sites

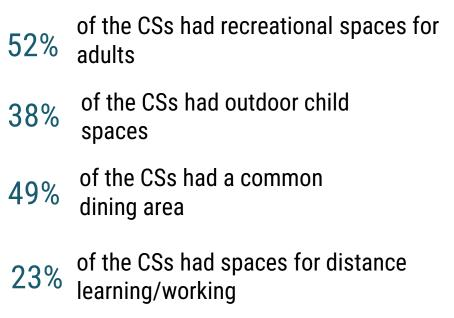






Living Conditions in Collective Sites

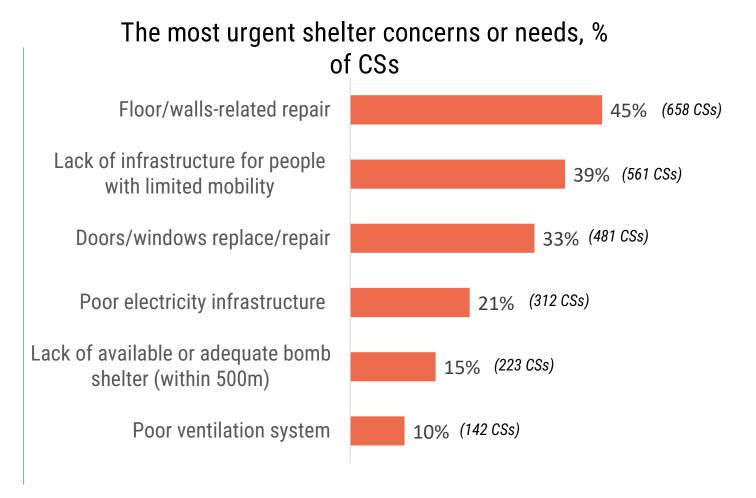
Common areas, % of CSs





17% of the CSs reported a lack of bomb shelters in the facility itself or less than 500m away

of the CSs with bomb shelters were not accessible for people with disabilities and with reduced mobility



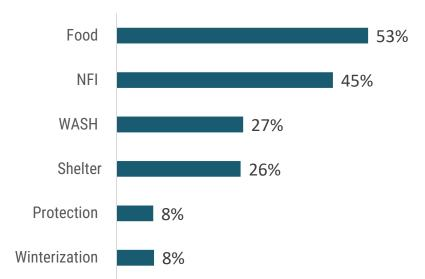




Humanitarian Assistance and NFI Needs

40% of the CS managers reported receiving humanitarian assistance in the past three months.

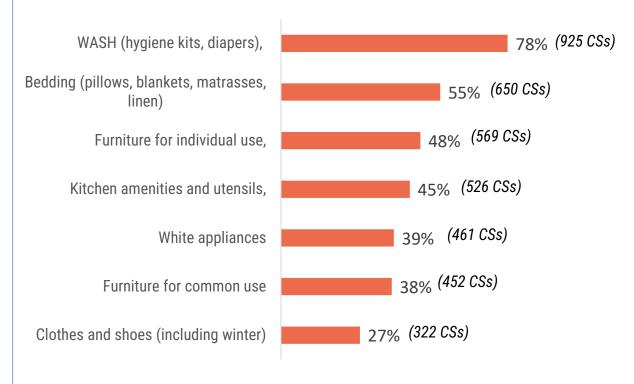
Assistance received within last three months, % of CSs



Despite receiving food support, 49% of the CS still reported the need in food products and 34% - reported an extreme need.

81% of the CS managers reported a need for one or more types of non-food items (NFIs).

NFI Needs in the Collective Site, % of CSs



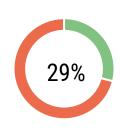


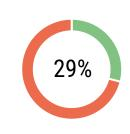


WASH-Related Infrastructure and Needs









Privacy of bathing facilities, % of CSs

Privacy of toilets, % of CSs

Separation of toilets by gender, % of CSs

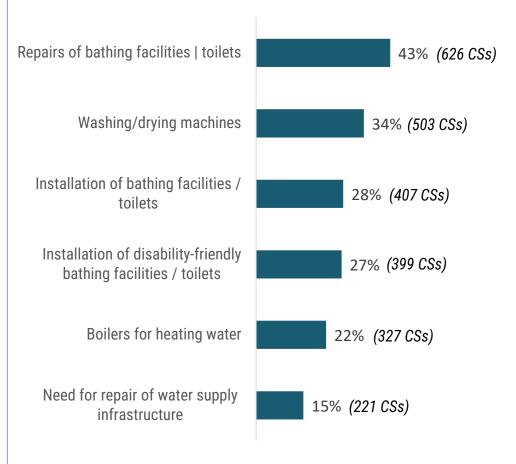
Separation of bathing facilities by gender, % of CSs

29% of the CSs reportedly had disability-friendly bathing facilities and toilets and 28% - disability-friendly toilets.

78% of CSs indicated the need for WASH items.

20% of the CSs reported the lack of hot water availability. In 18% of CSs it was partially available, and in 2% hot water not available at all.

WASH concerns or needs, % of CSs

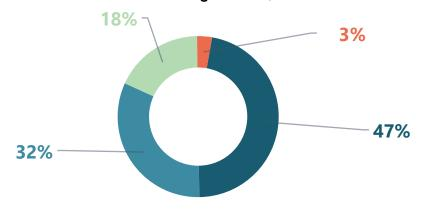






Healthcare, Educational and Other Public Services

Predominant reported mode of education for schoolchildren living in CSs, % of CSs

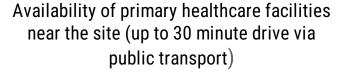


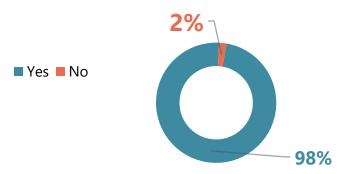
■ In-person learning ■ Mixed mode ■ Remote learning ■ Not sure

of the CSs reported the availability of a school/ kindergarten near the site (within 30 minutes) with available places to enroll children.

Reported at least one barrier for children in terms of access to education. (The most common barriers reported were the lack of equipment (7%) and lack of a separate space in the CS for distance learning (6%).

of the CSs reported the lack of availability of first aid kits at the site.





of the CSs reported hosting chronically ill, including persons with mental health issues

78% of the CSs reported hosting people with disabilities (both registered and not registered)

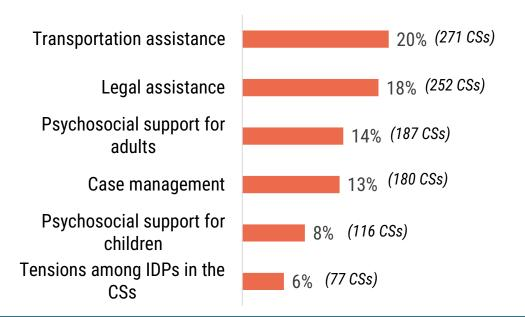




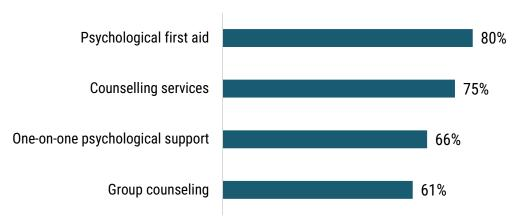
Protection Needs

- 7% of the collective site managers reported a lack of psychological services for adults.
- of CS managers reported a lack of psychological support available for children.

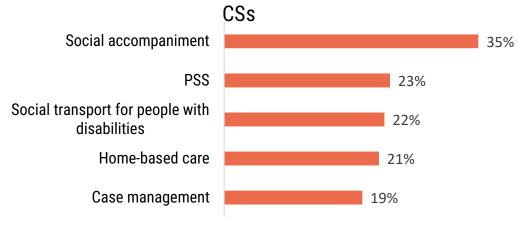
Most commonly reported protection concerns/needs, % of CSs



Most common psychosocial services (PSS) modalities, % of CSs



Most commonly reported missing social services, % of



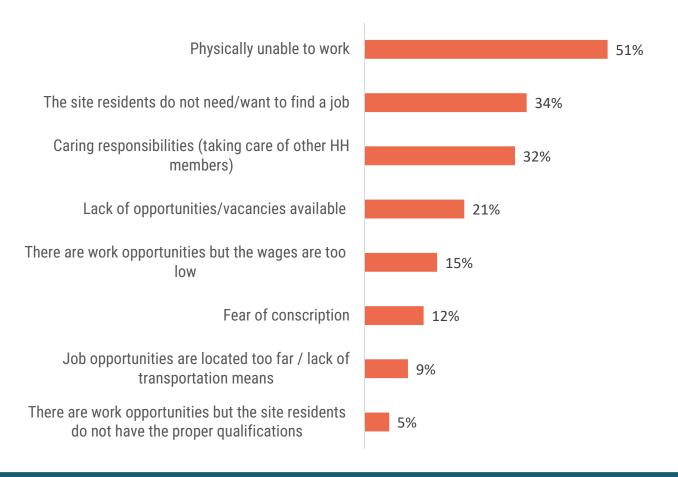




Employment

Approximately half (51%) of the working-age site residents (18-59 y/o) were reportedly employed.

Main reasons for unemployment among working-age site residents, % of CSs

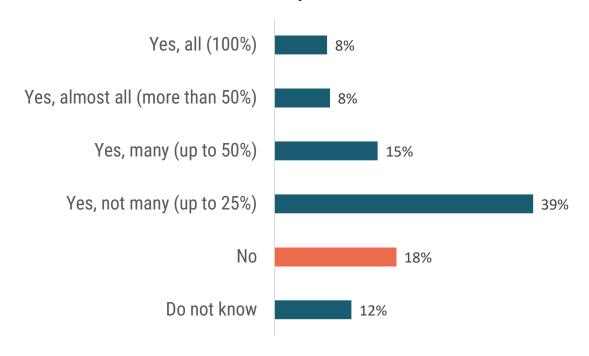






Social Cohesion

Participation in social activities in the host community, % of CSs



42% of the site managers described relationship between site residents and the host community, as very good, and 37% as relatively good.



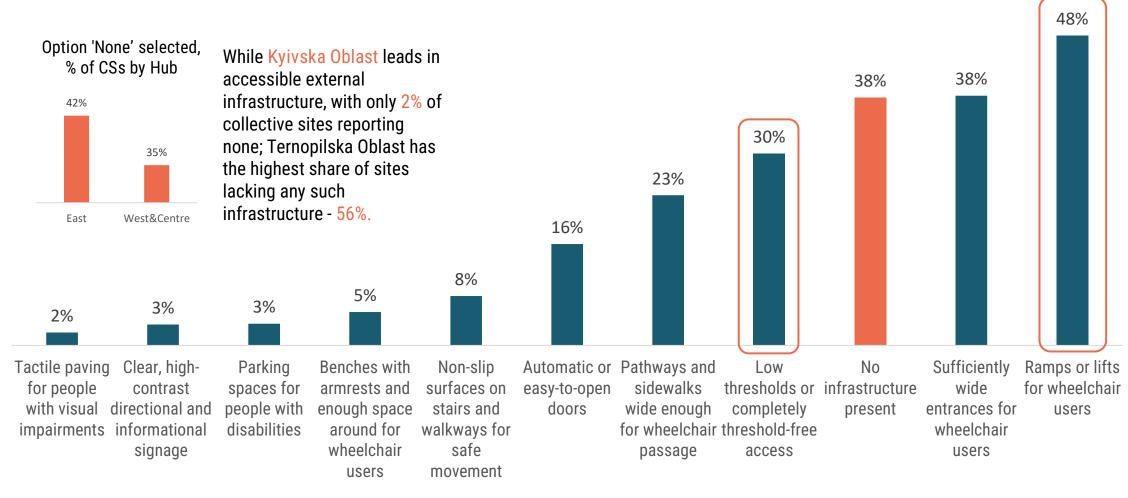


Accessibility Indicators in Collective Sites





Outdoor Infrastructure Present in Collective Sites for People with Disabilities and Persons with Reduced Mobility

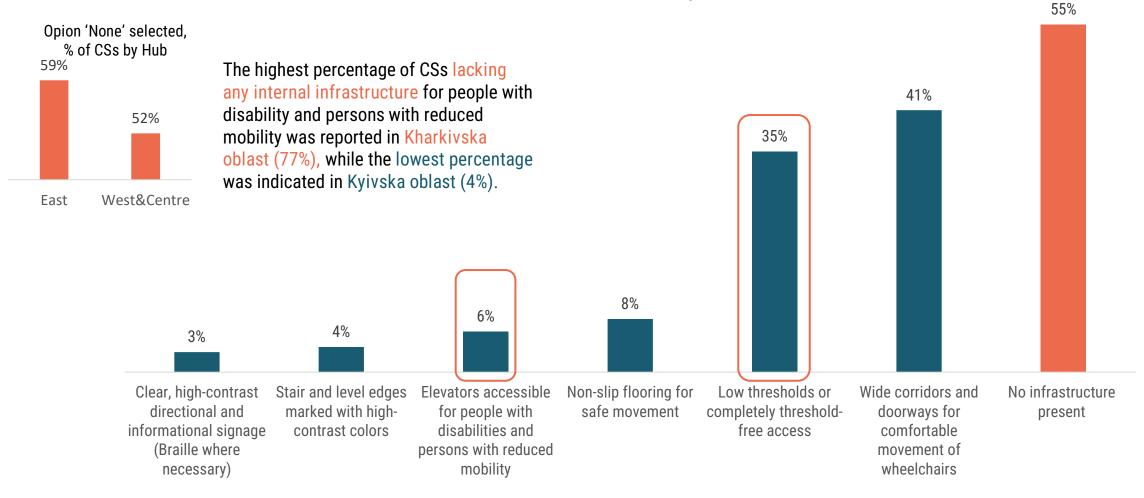


*basic accessibility indicators are marked in red





Indoor Infrastructure in Collective Sites for People with Disabilities and Persons with Reduced Mobility

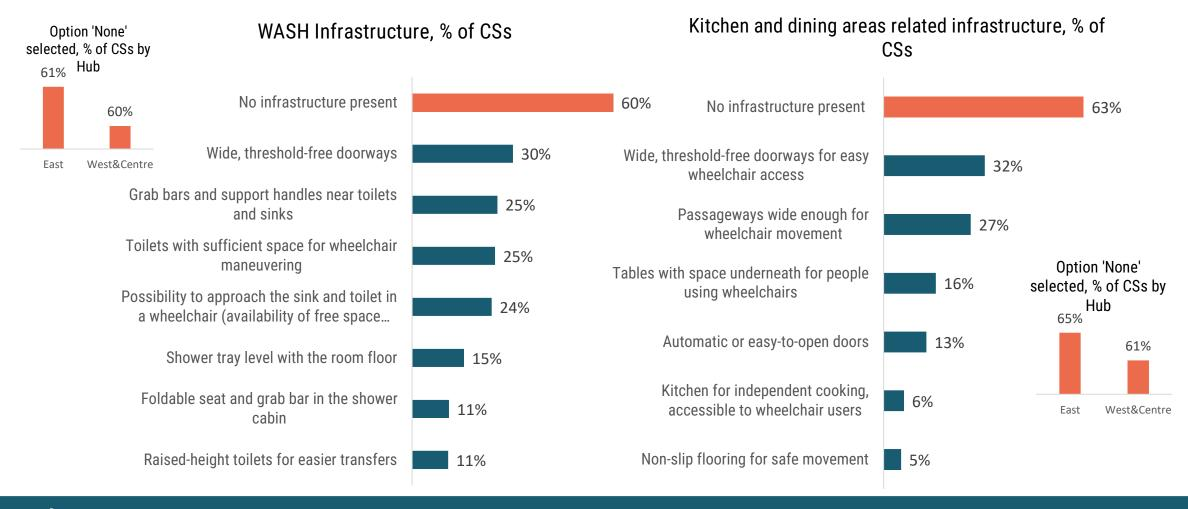


*basic accessibility indicators are marked in red





WASH & Kitchen and Dining Areas Related Infrastructure for People with Disabilities and Persons with Reduced Mobility







Thank you!

iryna.bermes@reach-initiative.org



