

IDP Camp Profile - Al Amal Al Manshood

Baghdad, Iraq April 2016 Management agency:
Manager/Focal point:
Phone number:
Email:
Registration actor:

Al-Amal Al-Manshood Org Saddi Qumar Salman 7809589585 n/a Camp management

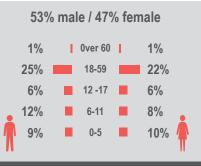
Summary

This profile provides an overview of conditions in Al Amal Al Manshood (Dora) camp. Primary data was collected through household surveys on 12-04-16. Households were randomly sampled to a 95% confidence and 10% margin of error, based on population figures provided by CCCM. In some cases, additional information from camp managers has been used to support findings. Round IV of data collection was in December 2015.

Camp Overview

of individuals: 750 # of households: 122 Date opened: 28-04-15 Occupied number: 122 Ongoing extension: no Planned capacity: 122 Camp area: 5882m²

Demographics



Location Map



IDP Camp Map - Al Amal Al Manshood (Dora)

Lat. 33° 14' 29.078" N Long. 44° 24' 25.229" E





Sectoral	Minimum Standards	Target	Previous Round	Current Round	Achievement
Education	% of children aged 6-11 attending formal school % of children aged 12-17 attending formal school	100% 100%	67% 58%	42% 37%	•
Food	% of households accessed Family Food Parcel or equivalent in the past month	100%	94%	100%	•
Health	Health services are available on-site or within walking distance	Yes	Yes	Yes	•
CCCM	Average open area per household	min. 30m²	25 m²	n/a*	
Protection	% of IDPs registered on an individual basis (MODM/DDM)	100%	99%	99%	•
Shelter	% of households accessed shelter assistance since arrival at the camp Average covered area per person Average number of individuals per shelter	100% min. 3.5m² max.5	94% 3.8 m² 6	86% 6m² 6	•
WASH	# of persons per latrine # of persons per shower Frequency of solid waste disposal at least weekly	max. 20 max. 20 min. weekly	30 30 Yes	31 31 Yes	•

*GPS tracking of camp infrastructure was not possible this round due to restrictions from authorities. Area calculations subsequently could not be determined.

Targets based on minimum standards agreed with the CCCM Cluster, Iraq. Findings based on household-level data, enumerator field observations, and camp management documentation

Minimum standard reached, More than 50% minimum standard reached, Less than 50% of minimum standard reached or not at all







IDP Camp Profile - Al Amal Al Manshood

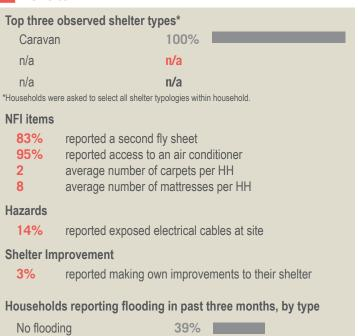
Baghdad, Iraq **April 2016**

Management agency: Manager/Focal point: Phone number: Email: Registration actor:

Al-Amal Al-Manshood Org Saddi Qumar Salman 7809589585 n/a

Camp management

Shelter



61%

Community Organisation

Flooding (temporary damage)

Flooding (permanent damage) 0%

IDP committees

100% reported awareness of IDP committee(s)

Complaints mechanism

100% reported awareness of complaints mechanism

Protection

Family Separation

reported hosting unaccompanied or separated minors

3% reported that other family members intended to join them

14%

Vulnerable groups Pregnant / lactating women

Chronically ill individual(s)

Disabled individual(s) 2%

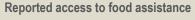
Intentions

15% planned to move to a different location in next 3 months

Restrictions

0% reported entry or exit restrictions during daylight hours

Food Security and Coping Strategies



accessed food assistance in past month

received Public Distribution System (PDS) in past month

Top three food consumption coping strategies

Cheaper Food Borrowed Food

Top three reported livelihood coping strategies

n/a

Charitable Donations 39%

Spent Savings 34%

Support From Friends and Family

32%



n/a

Latrines and showers

reported public or communal latrines

95% public/communal latrines lockable from the inside 79% public/communal latrines with functioning lighting

Top three reported methods of waste removal

Communal Bin 81% Collected 19%

n/a n/a

Reported drinking water sources

connection inside the home to collective water storage 92% connection inside the home to private water storage

7% communal water tap outside the shelter

Access to water

reported 24 consecutive hours

without access to water in the past month

Household Income

reported as being economically inactive 0%

Top three income sources*:

Humanitarian aid

Unskilled Labour 36% Public Security Official 25% I

*Households were asked to select all income sources within household.



