



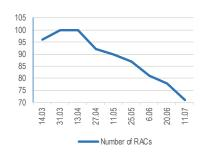
Moldova: Refugee Accommodation Centre (RAC) Weekly Needs Monitoring

Update as of 11.07.2022

Background & Methodology

- Key informant interviews were conducted with purposefully-accepted RAC focal points who reported on the situation in the 71 centres.
- Data collection took place on 11 July through phone interviews
- Findings should be considered indicative

Weekly RACs number



Reported capacity of RACs

5602 total available places

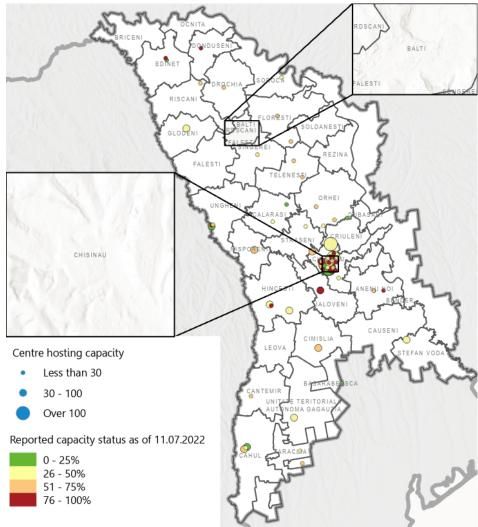


% of assessed RACs with the following vulnerable groups currently present

Pregnant and lactating women
Persons with disabilities
31%

Persons with serious medical conditions

Locations of RACs



Source: ANAS, Registry of Refugee Accommodation Centres, 11.07.2022

Top three needs of the RACs as of 11.07.22

Food products	22%	
Cleaning items	19%	
Hygiene items	15%	

% of RACs by hosting capacity (out of 69 RACs)

48%	26%	26%
20-50	51-100	More than
people	people	100 people

Key information

Proportion of residents by gender

Female	65%
Male	35%

Proportion of residents by age

Infants 0-2 years old
Children 2-18 years old
Older persons (65+)
People 19-65 years old

5%
37%
47%

Proportion of residents by nationality

Ukrainians **78%**Other **23%**

Round-specific findings

- Eight RACs closed this week, and the number of residents decreased by 105
- Requests for items decreased across nearly all categories: appliances had special requests for office items, such as computers
- Plans to consolidate centers continue, more are expected to close in the coming weeks

People hosted in RACs since receiving approval to open



Source: ANAS, Registry of Refugee Accommodation Centres, 11.07.2022

Most Requested Items from RACs

Below is an overview of items most frequently requested by RACs during structured phone interviews with KIs. It should be noted that in view of the high rotation of refugees going in and out of RACs, the requested items are based on ongoing requirements for normal RAC functioning. These requests do not necessarily mean RACs do not currently have the requested items. Rather, these requests may be based on forward looking considerations about maintaining steady supplies. Hot meals have been distributed by the government, UN agencies, NGOs and local organisations, and no major shortages of essential food items have been reported.

	% of assessed RACs requesting items in:					Percentage point change	
Types of item	6 June round	16 June round	20 June round	27 June round	Current round	since pi	evious
Hygiene items (personal care)	12%	13%	14%	25%	15%	+	-10%
Cleaning items	12%	13%	13%	23%	18%		-5%
Appliances (e.g. (() microwaves, fridges, washing machines)	13%	4%	10%	18%	6%	ţ	-12%
Sleeping items	5%	4%	6%	11%	3%	+	-8%
Infant products	5%	7%	4%	7%	1%	+	-6%
First aid supplies	3%	3%	5%	6%	6%	_	+0%
Clothing	5%	9%	5%	6%	3%	+	-3%
Items for older persons and people with disabilities	0%	1%	0%	0%	3%	1	+3%

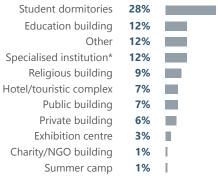






Building Information

% of assessed RACs by type of building



^{*}Specialised institutions include facilities normally used to provide services for people with disabilities or mental health issues

37% of assessed RACs reportedly need to return to their previous usage, in the following timeframe:





Number of people involved in RAC activities at the assessed RACs (employed staff, volunteers, etc)

per centre on average

%→ Origins and intentions

Most frequent places of origin of people arriving at the RACs as reported by KI ¹

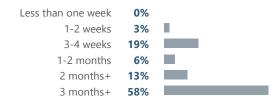


Most frequent destination of people leaving the RACs as reported by KI $^{\scriptsize 1}$



¹ Multiple responses permitted. The sum might exceed 100%.

Average stay in the RACs



Raionul-Level Information

Raion	#RACs	Capacity	# People hosted	Spaces available	Capacity level
Anenii Noi	3	106	73	33	69%
Balti	3	246	172	74	52%
Basarabeasca	1	60	11	49	
Cahul	3	316	122	194	39%
Calarasi	2	100	31	69	28%
Cantemir	0	0	0	0	0%
Causeni	0	0	0	0	0%
Chisinau	25	2454	1416	1038	69%
Cimislia	1	120	89	31	74%
Comrat	2	190	78	112	51%
Criuleni	1	220	88	132	40%
Donduseni	1	70	70	0	100%
Drochia	1	20	13	7	65%
Dubasari	0	0	0	0	0%
Edinet	2	62	25	37	49%
Falesti	0	0	0	0	0%
Floresti	2	68	43	25	64%
Glodeni	1	130	55	75	42%
Hincesti	3	320	140	180	60%
Ialoveni	1	100	100	0	100%
Leova	0	0	0	0	0%
Nisporeni	1	100	73	27	73%
Ocnita	0	0	0	0	0%
Orhei	4	120	61	59	45%
Rezina	0	0	0	0	0%
Riscani	1	30	18	12	60%
Singerei	1	30	15	15	50%
Soldanesti	0	0	0	0	0%
Soroca	1	80	35	45	44%
Stefan Voda	1	115	45	70	39%
Straseni	2	200	134	66	60%
Taraclia	2	55	26	29	50%
Telenesti	2	90	57	33	64%
Ungheni	3	200	85	115	54%

Source: ANAS, Registry of Refugee Accommodation Centres, 11.07.2022





