

Settlement and Protection Profiling - Round 4

Camp 20 ext Ukhia, Cox's Bazar, Bangladesh

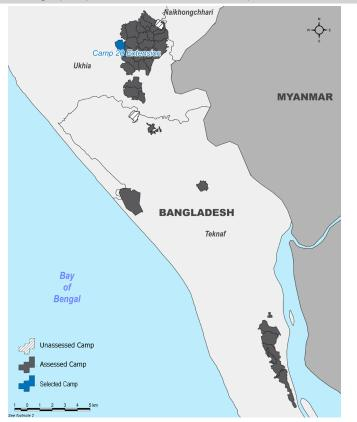
Nov / Dec 2018

Background and methodology

This profile provides a multi-sector overview of conditions in the Rohingya Camps in Cox's Bazar District, Bangladesh to offer insights on the evolving protection needs of refugees living in the camps. Data for the findings were collected in 33 camps from 25 November - 17 December, 2018 for the fourth round of Settlement and Protection Profiling (SPP) funded by UNHCR and implemented by REACH. Translators Without Borders supported with translating the form into Rohingya.

Primary data were collected through household surveys randomly sampled from shelters located within 33 settlement boundaries. Results of this assessment are generalizable with 95% confidence level and 10% margin of error at the camp level. Key indicators provide contextual and operational findings at the household level. This factsheet presents an analysis of data collected in Camp 20 ext, where 93 households were surveyed.

Data collection began one week after an attempted repatriation to Myanmar, thus some eligible households chose not to participate out of fear of sharing detailed information. This fear may have created a bias towards those respondents who were willing to participate in this assessment. The non-response rate was 5%.



.II Key Camp Information

Camp Management Agency	RRRC
Site Management Support Agency	IOM / IOM
Population (individuals) ¹	3,992
Population (families) ¹	976
Camp Area	0.77 km ²
Population density	5,191 individuals/km ²

1. RRRC/UNHCR population data and key demographical indicators (15 November 2018 dataset)

2. The boundaries and names used on this map do not imply official endorsement or acceptance by the United Nations

The UN Refugee Agency

👬 Demographics

Household composition by gender and age



52% of individuals are under 18

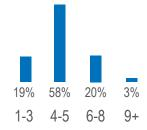
74% of households are women and children

Period of arrival¹

80% of households arrived 25 August 2017 or later

Household Size

Number of individuals per household:



There is an average of 4.6 individuals reported per household

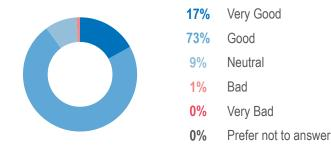
Persons with Specific Needs (PWSN)

% of families with Persons with Specific Needs (PWSN), by need¹

Separated children	3%	Unaccompanied children	1%
Older person at risk	4%	Person with disability	5%
Older person at risk and children	3%	Single male parent with infants	1%
Serious medical condition	4%	Single female parent	15%
Families with PWSN	31%		

Protection

% of households reporting their perception of the current security situation in the camp:





Settlement and Protection Profiling - Camp 20 ext

Round 4

Top five interventions reported as needing to change or improve in order to improve the sense of safety and security in the camps³:

1	Improved roads/paths	82%
2	Advice from UN/NGOs	70%
3	Disaster warning systems	47%
4	Locks for shelters	31%
5	Better camp management	24%

Top 3 main risks reported to be faced by adult men and women in the camp^{3,4:}

	Men 🛉		🛉 Women	
44%	Natural disasters	0	Natural disasters	47%
41%	Kidnapping	2	Kidnapping	39%
30%	No issues	3	No issues	32%

Top 3 preferred sources of help reported for various forms of security incidents⁵:

	Involving self or family with persons inside the camps		Involving self or family with persons outside the camp		Witness to security incident within the camps	
0	Mahji	95%	Mahji	88%	Mahji	90%
2	CiC	56%	CiC	63%	CiC	65%
3	Friends	25%	Imam	14%	Army	15%

Food Security

Food Assistance

of households reported accessing food assistance in month prior to data collection. Of these, the most common sources were⁵: WHO / Humanitarian 100%

VHO / Humanitarian	100%	
Bangladesh army	0%	
Private donations	0%	
Other	0%	

3. Respondents could give up to three answers

4. These results are based on the respondent's subjective perception of risks in the camp, and

not the actual number of security incidents 5. Respondents could select multiple options

UNHCR The UN Refugee Agency

Consumption-based coping strategies

Top 3 most commonly reported consumption-based coping strategies⁵:

0	Borrow food	88%
2	Eat less preferred food	60%
3	Limit portion size	52%

Infant nutrition

of households with children under 5 reported receiving a

65% supplimentary feeding ration for children under 5 in the 30 days prior to data collection

10% of households with children under 5 reported receiving a breast-milk substitute donation since arriving in Bangladesh

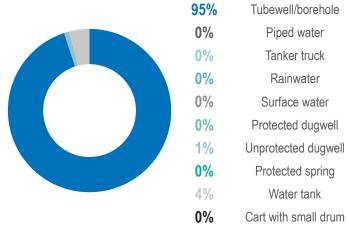
Water Sanitation and Hygiene

Water Treatment

- 54% of households reported treating water
- **29%** of households reported using chlorination tablets (Aquatabs)

Water Sources

% of households reporting the main source of drinking water:



Hygiene practices

- 45% of households reported having access to soap
- **84%** of households reported using public latrines as their usual facility for defecation

Latrines

Top 3 issues reported with latrines⁵:

0	Too many people	61%
2	Full	33%
B	Insufficient water	30%



Settlement and Protection Profiling - Camp 20 ext Round 4

1.2.3 **Priority Needs**

Top 3 reported first, second and third priority needs⁶:

	First priority need		First priority need Second priority need		Third priority r	need
0	Fuel	39%	Clothing	40%	Household/ cooking items	27%
2	Access to food	36%	Access to food	20%	Clothing	25%
3	Clothing	15%	Fuel	15%	Access to food	19%

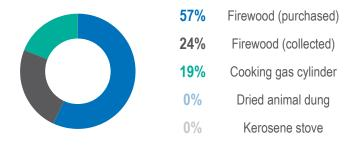
Shelter

- 80% of households reported living in shelters made of bamboo and plastic sheeting
- 76% of households reported living in lockable shelters
- 15% of households reported living in shared shelters

Non-Food Items (NFIs)

Fuel

% of households reporting their main source of fuel:



99% of households reported cooking inside their shelter

Top 3 most important forms of assistance reported as needed to address household shelter needs⁶:

0	Clothing	94%
2	Fuel	77%
в	Cooking items	55%

92% of households reported receiving NFI kits since arriving in Bangladesh

6. Repondents could give up to three answers

7. Respondents could select multiple options



🛊 Health

Top 3 reported concerns about healthcare in the camp⁶:

0	Supplies unavailable	59%
2	Treatment unavailable	52%
3	Crowded	28%

Communication with Communities

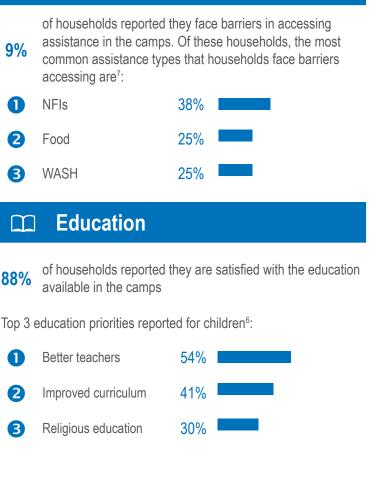
Sources of information

Î

Top 3 reported preferred methods of communication⁶:

0	Face-to-face	92%
2	Loudspeakers	63%
3	Phone call	54%

🙀 Site Management



REACH An initiative of IMPACT Initiatives ACTED and UNOSAT