IDP Camp Profile - Alwand 1

Diyala, Iraq **April 2016**

Phone number: Email: Registration actor:

0ver 60

Demographics

22%

9%

11%

Management agency: Government and YAO Organization Manager/Focal point: Mithaq Abed Mohammed 7705887797 alwandcrvan@gmail.com Camp management

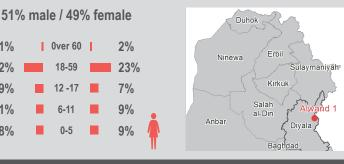
Summary

This profile provides an overview of conditions in Alwand 1 camp. Primary data was collected through household surveys on 10-04-16. Households were randomly sampled to a 95% confidence and 10% margin of error, based on population figures provided by CCCM. In some cases, additional information from camp managers has been used to support findings. Round IV of data collection was in December

Camp Overview

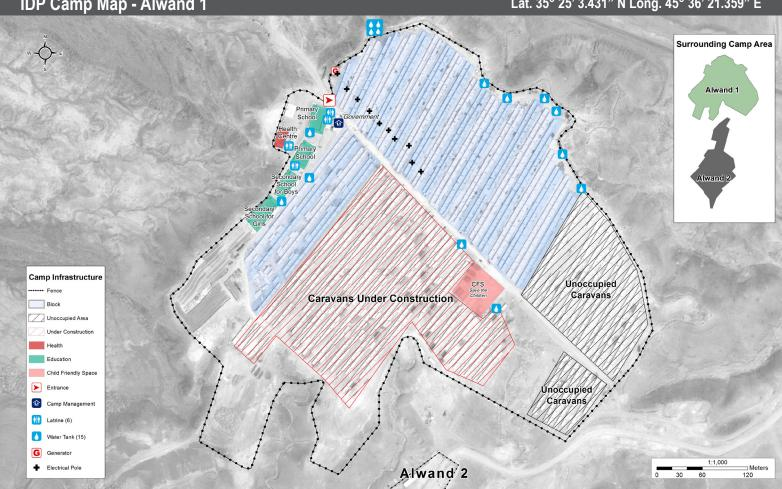
of individuals: 6338 # of households: 950 Date opened: 01-08-14 Occupied number: 800 Ongoing extension: yes Planned capacity: 1600 Camp area: 225387m²

Location Map



IDP Camp Map - Alwand 1

Lat. 35° 25' 3.431" N Long. 45° 36' 21.359" E



Sectoral Minimum Standards		Target	Previous Round	Current Round	Achievement
Education	% of children aged 6-11 attending formal school % of children aged 12-17 attending formal school	100% 100%	70% 65%	83% 37%	•
Food	% of households accessed Family Food Parcel or equivalent in the past month	100%	99%	98%	•
Health	Health services are available on-site or within walking distance	Yes	Yes	Yes	•
CCCM	Average open area per household	min. 30m²	223 m²	184m²	•
Protection	% of IDPs registered on an individual basis (MODM/DDM)	100%	98%	96%	•
Shelter	% of households accessed shelter assistance since arrival at the camp Average covered area per person Average number of individuals per shelter	100% min. 3.5m² max.5	79% 4.7 m² 8	92% 4m² 8	•
WASH	# of persons per latrine # of persons per shower Frequency of solid waste disposal at least weekly	max. 20 max. 20 min. weekly	3 3 Yes	10 10 Yes	•

*GPS tracking of camp infrastructure was not possible this round due to restrictions from authorities. Area calculations subsequently could not be determined. Targets based on minimum standards agreed with the CCCM Cluster, Iraq. Findings based on household-level data, enumerator field observations, and camp management documentation • Minimum standard reached, • More than 50% minimum standard reached, • Less than 50% of minimum standard reached or not at all





IDP Camp Profile - Alwand 1

Diyala, Iraq **April 2016**

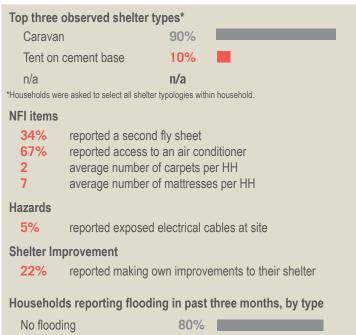
Management agency: Manager/Focal point: Phone number: Email:

Registration actor:

Government and YAO Organization Mithaq Abed Mohammed 7705887797 alwandcrvan@gmail.com

Camp management

Shelter



16%

Community Organisation

IDP committees

100% reported awareness of IDP committee(s)

Complaints mechanism

Flooding (temporary damage)

Flooding (permanent damage) 3%

reported awareness of complaints mechanism

Protection

Family Separation

reported hosting unaccompanied or separated minors

0% reported that other family members intended to join them

Vulnerable groups

Pregnant / lactating women 18%

Chronically ill individual(s)

Disabled individual(s) 4%

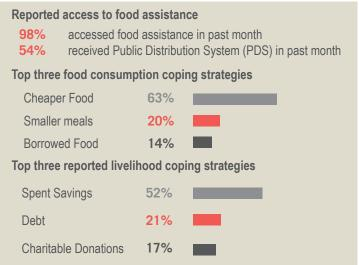
Intentions

20% planned to move to a different location in next 3 months

Restrictions

reported entry or exit restrictions during daylight hours 25%

Food Security and Coping Strategies



WASH

Latrines and showers reported public or communal latrines 100% public/communal latrines lockable from the inside 80% public/communal latrines with functioning lighting Top three reported methods of waste removal Collected 87% Communal Bin 13% n/a n/a Reported drinking water sources connection inside the home to collective water storage 26% connection inside the home to private water storage 53% communal water tap outside the shelter Access to water reported 24 consecutive hours 14% without access to water in the past month

Household Income

13% reported as being economically inactive Top three income sources*: **Unskilled Labour** 22% Low skilled service 20% 15% Pension *Households were asked to select all income sources within household.



