

IDP Camp Profile - Ashti IDP

Sulaymaniyah, Iraq **April 2016**

Management agency: Manager/Focal point: Phone number: Email: Registration actor:

1%

20%

10%

12%

10%

Demographics

1%

19%

7%

10%

9%

47% male / 53% female

0ver 60

Government Payam Salam Hama Sharif 7501424646 Ashticamp@hotmail.com CDO

Summary

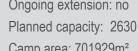
This profile provides an overview of conditions in Ashti IDP camp. Primary data was collected through household surveys on 18-04-16. Households were randomly sampled to a 95% confidence and 10% margin of error, based on population figures provided by CCCM. In some cases, additional information from camp managers has been used to support findings. Round IV of data collection was in December 2015.

Camp Overview

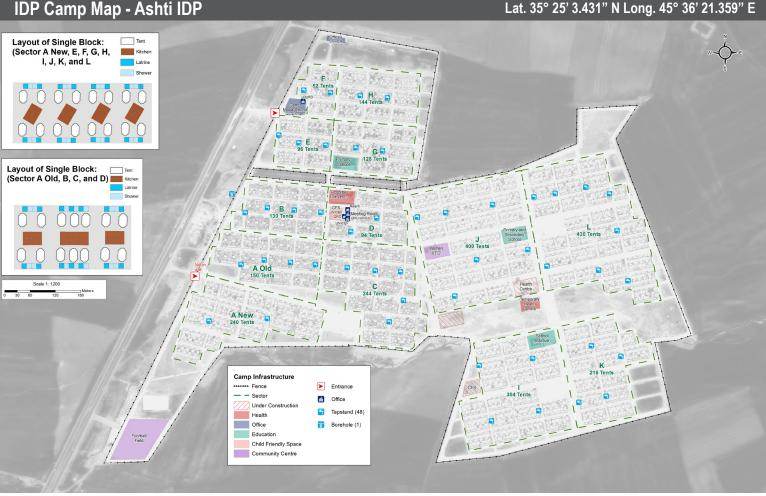
of individuals: 13000 # of households: 2703 Date opened: 24-06-15 Occupied number: 2630 Ongoing extension: no

Location Map





Camp area: 701929m²



Sectoral Minimum Standards		Target	Previous Round	Current Round	Achievement
Education	% of children aged 6-11 attending formal school % of children aged 12-17 attending formal school	100% 100%	85% 66%	80% 61%	•
Food	% of households accessed Family Food Parcel or equivalent in the past month	100%	100%	82%	•
Health	Health services are available on-site or within walking distance	Yes	Yes	Yes	•
CCCM	Average open area per household	min. 30m²	170 m²	227m²	•
Protection	% of IDPs registered on an individual basis (MODM/DDM)	100%	100%	99%	•
Shelter	% of households accessed shelter assistance since arrival at the camp Average covered area per person Average number of individuals per shelter	100% min. 3.5m² max.5	100% 4.6 m² 7	62% 4.6m² 5	•
WASH	# of persons per latrine # of persons per shower Frequency of solid waste disposal at least weekly	max. 20 max. 20 min. weekly	7 7 Yes	5 6 Yes	•

*GPS tracking of camp infrastructure was not possible this round due to restrictions from authorities. Area calculations subsequently could not be determined. Targets based on minimum standards agreed with the CCCM Cluster, Iraq. Findings based on household-level data, enumerator field observations, and camp management documentation • Minimum standard reached, • More than 50% minimum standard reached, • Less than 50% of minimum standard reached or not at all





IDP Camp Profile - Ashti IDP

Sulaymaniyah, Iraq **April 2016**

Management agency: Manager/Focal point:

Phone number:

Ashticamp@hotmail.com

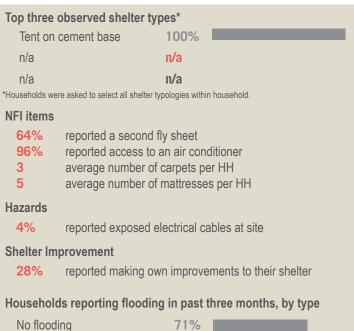
Payam Salam Hama Sharif

Government

7501424646

CDO Registration actor:

Shelter



29%

Community Organisation

IDP committees

97% reported awareness of IDP committee(s)

Complaints mechanism

Flooding (temporary damage)

Flooding (permanent damage) 0%

81% reported awareness of complaints mechanism

Protection

Family Separation

reported hosting unaccompanied or separated minors 0%

reported that other family members intended to join them

Vulnerable groups

Pregnant / lactating women 17% Chronically ill individual(s)

Disabled individual(s) 2%

Intentions

0% planned to move to a different location in next 3 months

Restrictions

reported entry or exit restrictions during daylight hours 26%

Food Security and Coping Strategies

Reported access to food assistance

Email:

82% accessed food assistance in past month

received Public Distribution System (PDS) in past month 86%

Top three food consumption coping strategies

Cheaper Food Less meals 39% Borrowed Food 18%

Top three reported livelihood coping strategies

44% Access to previous 41% income **Charitable Donations** 40%

WASH

Latrines and showers

reported public or communal latrines 100% public/communal latrines lockable from the inside

50% public/communal latrines with functioning lighting

Top three reported methods of waste removal

Collected 100%

n/a n/a n/a n/a

Reported drinking water sources

connection inside the home to collective water storage 0% connection inside the home to private water storage

100% communal water tap outside the shelter

Access to water

reported 24 consecutive hours

without access to water in the past month

Household Income

10% reported as being economically inactive

Top three income sources*:

Humanitarian aid

Unskilled Labour 36% Low skilled service 16%

*Households were asked to select all income sources within household.



